September 2023



International Olympic Committee

## OLYMPIC BRAND Guidelines



These guidelines are intended to help bring the Olympic brand to life – a visual identity inspired by our heritage and driven by our vision of building a better world through sport. The system balances consistency and flexibility to maximise impact through every application. Just like in sport, there are lines to stay within, but those margins aren't meant to stop the exceptional; they simply frame it. Let's move the world.

# CONTENTS

1 Introduction......4

	The Olympic brand	5
	Brand framework	6
	Brand characteristics	7
	System elements	8
2	Olympic Symbol	9
	Full colour	11
	Monochrome	12
	Isolation and minimum size	13
	Backgrounds	14
	Olympic symbol on photos	15
	Guidance	16
3	Colour	17
	Olympic colour	18
	Medal colour	19
	Extended colour	20
	Combining colour	21
	Guidance	22
4	Logo System	24
	Tier 1	26
	Tier 2	34
	Colourways	38
	Guidance	39
	Designations and labels	40

5	Typography	41
	Olympic Headline	
	Olympic Sans	45
	Olympic Serif	
	Opentype features	49
	Tracking, kerning, leading	50
	Paragraph alignment	51
	Rags and widows	51
	Line length	52
	Typography colour	
	Combining typefaces	
6	Graphic Devices	57
	Field of play	59
	Field of play cropping	60
	Sport lines	61
	Combining graphics	62
	Guidance	63
	Modifying	65
	Applications	66
7	Photography	67
	Representing diversity	69
	Style	70
	Action	71
	Emotion	72
	Heritage	73

Editorial	74	
Digital application		
Adding elements		
Post-processing		
Illustrations		
Concept		
Style and Colour		
Illustration types		
Combining illustrations types.		
Illustration types guidance		
Illustration index		
Cropping	88	
Applications		
Guidance		2
Pictograms	91	
Universal pictograms		
Clear space & minimum size		
Summer sports		
Winter sports		
Demonstration sports	97	
Functional Icons - Standard	98	
Functional Icons – YOG	.100	
Functional Icons – TOM	.104	
Versions	.106	
Backgrounds		1

	Pictogram Colour	.108
	Alignment and grid	.109
	Removing containers	.110
	Applications	
	Guidance	
0	Infographics	
	Highlighting data	
	Part-to-whole charts	
	Comparison charts	
	Infographics examples	
	Infographics with icons	
	Infographics guidance	.120
	Maps	
1	Composition	
	Grids and formats	.125
	Digital grids and formats	.126
	Rings and alignment	
	Fine lines	.128
	A4 portrait layouts	.129
	A4 landscape layouts	
	Display layouts	
	Digital layouts	.132
	Spacing in digital	
	Layering digital components	
2	Contact information	.135

# INTRODUCTION

The Olympic brand Brand framework Brand characteristics System elements

## THE OLYMPIC BRAND

Our vision is to build a better world through sport. To inspire, by being the best that we can be. The best of what we can achieve. Together.

The roots of our brand date back nearly 3,000 years to the ancient Olympic Games. Traditions and values developed over millennia – promoting peace, friendship and respect through sport.

Since then, the Olympics have left an imprint on cities, measured greatness and inspired hope. Sport has the power to bring people together. To break down barriers, drive progress and move the world forward. Solidarity, equality, achievement and peace. These ideals can be traced all the way back to the ancient Games and the philosophy of Olympism.

Along with the Olympic rings, our values form the foundation of our identity – welcoming the world through all that we do. We hold our torch high and aspire to be our best.

 $\rightarrow$  More on <u>Olympism</u>



## **BRAND FRAMEWORK**

A framework designed to bring purpose to every expression of the Olympic brand.

Purpose

## Inspire human potential every day

Since ancient times, the Olympic Games have measured human potential — inspiring the best of us. Unlocking potential isn't just for elite athletes chasing world records. Potential is inside everyone looking to get better — to be better every single day. Vision

## Build a better world through sport

What can sport accomplish in a complex and ever-evolving world? A lot. Sport shows us we're all chasing the same dreams — that anyone, from anywhere, can aspire to compete at the highest level. Sport can help people find their confidence, their spirit, their creativity.

Sport can build friendships and bridge nations. Athletes are competitors, but respect each other in victory and defeat. Sport is a way in a universal language accepted everywhere. It shows us we're not that different after all.

→ More on <u>Vision and Missions</u>

Positioning

## Unite the world on and off the field of play

The Olympic Games are about bringing people together. Nations and generations of diverse backgrounds and beliefs. A celebration of what we share and the power of our differences. Faster. Higher. Stronger. Together. Values

#### Excellence, respect and friendship

Our values help bring out the best in us. We strive for excellence and encourage people to do the best they can. We promote respect in many different ways, respect for yourself, for the rules, for your opponents, for the environment and for the public. We celebrate friendship, which is the hallmark of the Olympic Games. There is more that unites than divides us.

## **BRAND CHARACTERISTICS**

The qualities of the Olympic brand have been shaped over decades, even centuries. These characteristics inform every element and expression of our brand and can be dialled up or down to reflect different needs.

#### Hopeful

Inspiring optimism about the future. Promoting peace through sport. Ambition. Aspiration. Promise and potential.

#### Universal

Shared by all people, everywhere. Everlasting. Timeless. Essential. Enduring.

#### Inclusive

United in diversity. United in solidarity. Bringing the world together. Uniting people through empathy and celebrating differences and individuality.

#### Vibrant

Full of energy and enthusiasm. Dynamic, inspiring, active and exciting. Igniting passion in us all.

#### Progressive

Innovative and sustainable ideas, methods and milestones that help move the world forward. Positive social impact for a better world. Pushing the limits. Inspiring potential.








International Olympic Committee

## **SYSTEM ELEMENTS**

The system elements were inspired by the brand framework and brand characteristics. They are designed to enhance consistency while allowing flexibility across various mediums. System elements may be combined in various ways to create distinct expressions, from simple and elegant to bold and energetic. The spacious and structured approach to composition helps each application feel more open, inviting and inspiring — reflecting our brand personality and connecting all that we do.



11 12

13

14

15 16


# OLYMPIC SYMBOL

Full colour Monochrome Construction, isolation area and minimum size Backgrounds Olympic symbol on photographs Guidance

## **OLYMPIC SYMBOL**


The Olympic rings represent the world coming together. Five connected rings, five continents connected in competition and celebration — Africa, the Americas, Asia, Australia and Europe.

They were designed by the founder of the modern Games, Pierre de Coubertin, and debuted at the Olympic Games Antwerp 1920.



## OLYMPIC SYMBOL FULL COLOUR

The full-colour Olympic rings — blue, yellow, black, green and red on a white background; colours combining to represent the flags of all nations when the rings were created in 1913. This is the preferred version of the Olympic rings.





#### OLYMPIC SYMBOL MONOCHROME

Black

The black and white rings may be applied to any solid coloured background as long as visual integrity is maintained.

For more information on other monochrome versions of the Olympic rings, please refer to the Olympic Symbol Guidelines.





#### CONSTRUCTION, ISOLATION AREA AND MINIMUM SIZE


Constructed on a strict geometric grid, one ring is equal to 12 times the thickness of a ring. The space between two rings is equal to the thickness of one ring. Always use the artwork provided and do not alter in any manner.

#### Isolation area


The isolation area corresponds to 1/4 the diameter of a ring. No other typography, text, graphic and/or photographic element may overlap the Olympic rings.

#### Minimum size

The Olympic rings should appear no smaller than 8 millimetres or 30 pixels wide. In special cases, provided that the legibility and integrity of the Olympic rings are retained, the rule on minimum size might not be applied, with the prior consent of the IOC.



Isolation area




Minimum size



8mm/30px



Full-colour rings may be applied to white backgrounds only. Black or white rings may be applied to any solid coloured background as long as visual integrity and legibility are maintained.



## OLYMPIC SYMBOL ON PHOTOGRAPHS

When placing the rings on a photograph, ensure legibility is maintained. Do not modify any colours within the rings to create contrast.

#### Applying on light backgrounds

The full-colour rings may be applied on light backgrounds in photographs as long as legibility is not impacted. As a general rule, a light background in a photograph should not include a tint of black that is darker than 5%.

For more information on applying the Olympic rings on light backgrounds, please refer to the Olympic Symbol Guidelines.











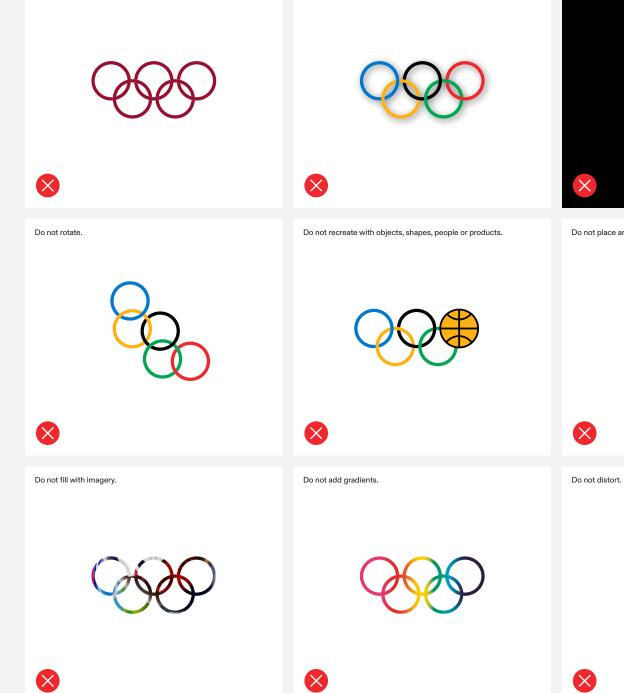


## GUIDANCE

The Olympic rings should never be altered in any manner, including modifying the official colours, or the order of the colours. Always use supplied artwork (never recreate the rings).

Do not apply unauthorised one-colour versions.

**Olympic Brand Guidelines** 



Do not add drop shadow.

Do not place any elements over the top of the rings.


Do not modify any colours.

## COLOUR

Olympic colour Medal colour Extended colour Combining colour Guidance

## **OLYMPIC COLOUR**

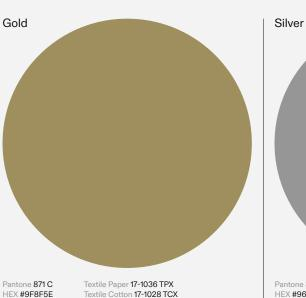
Our primary brand colours are blue, yellow, black, green, red and white. They form the foundation of everything Olympic. These colours are used to provide accessibility, simplicity and consistency throughout all brand communications.



### **MEDAL COLOUR**

The medal colours provide a beautiful, more neutral complement to the vibrant Olympic colours. They work especially well for special communications around achievement, heritage and legacy. When printed, metallic ink is preferred where possible to produce the most authentic visual expression of these tones.

These colours are contemporary and distinguished, and play an important part in Olympic history. Olympic medals were awarded to winners when the modern Games began at Athens 1896, with the iconic gold, silver and bronze introduced at St Louis 1904.



 Pantone 871 C
 Textile Paper 17-1036 TPX

 HEX #9F8F5E
 Textile Cotton 17-1028 TCX

 RGB 159, 143, 94
 Madeira 424

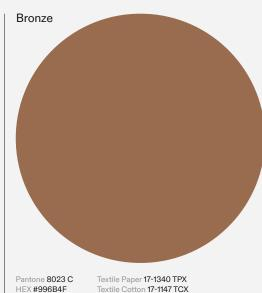
 CMYK 37, 37, 72, 7
 RAL 8000

 Pantone 877 C
 Textile Paper 14-5002 TPX

 HEX #969696
 Textile Cotton 17-5102 TCX

 RGB 150, 150, 150, 150
 Madeira 442

 CMYK 0, 0, 0, 50
 RAL 7045



 HEX #996B4F
 Textile Paper

 RGB 153, 107, 79
 Madeira 428

 CMYK 34, 56, 71, 16
 RAL 8023


## **EXTENDED COLOUR**

The extended colours are designed only for digital interfaces, infographics, illustrations and product designs where tone-on-tone pairings improve the communication or user experience; for example, on hover states or disabled buttons.

These colours may be used in support of Olympic colours only, and should not be used prominently in application. This helps maintain the meaning and impact of the Olympic palette.

Outside of illustrations, extended colours may be applied only with similar tones. For example, on an infographic, the extended blues may be used in support of Olympic blue.


\*Olympic colour



Colour

## **COMBINING COLOUR**

These pairings provide a general guide for combining colours across all Olympic brand elements. Any colour may appear on white. Olympic colours and medal colours may be combined with white or black only. For example, white or black text may appear on an Olympic green background.



Colour

Use Olympic colours to flood a design.

Only headline text may appear in a colour.

Use medal colours to flood a design.

#### Solid colour

Use colour boldly in application to create space and impact, with big hits of white and big hits of colour. Select colours that align with the tone or theme of the communication. For example, white feels more elegant and red more energetic. When in doubt, use white a key Olympic colour and a neutral backdrop for content.

When designing a series of applications that appear together, a solid Olympic colour or medal colour may be used across each application. The series collectively creates an Olympic look. Avoid a series that features only part of the Olympic colour palette, for example Olympic blue and red exclusively.

For digital interfaces, apply colour consistently, distinctively and intentionally, to accent specific elements such as buttons, text highlights or media tags.

Use colour to indicate interactivity with hover and focus states.

Avoid gradients or effects in most circumstances. Olympic colours are most powerful when pure. In digital, use black or white gradients only when overlayed on images.

#### **Combining colour**

Olympic colours and medal colours may be combined with white or black only. For example, white or black text may appear on an Olympic green background.

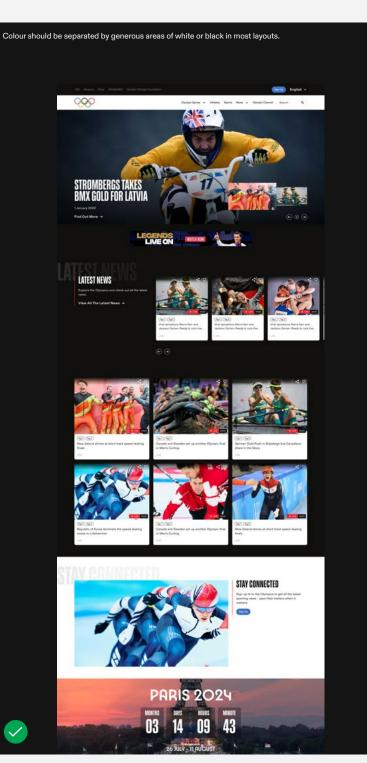


Colour

## **GUIDANCE**

Colours should be separated by generous areas of white or black in most instances. Do not use bright Olympic colours side by side. In layout, colour should be used to create hierarchy and space.

For digital interfaces, favour black and white backgrounds as other Olympic colours are hard to consistently combine with the colours used for accent elements such as buttons, tags, and page furniture. Black backgrounds or dark mode is also more sustainable as it decreases energy consumption.



000 TROMBERGS TAKES LEGENDS LIVE ON LATEST NEWS STAY CONNECTED **PARIS 2024 BAYS** 43 03

Do not use bright Olympic colours side by side.

# LOGO SYSTEM

Tier 1 Tier 2 Colourways Guidance Designations and labels

## LOGO SYSTEM

The logo system is a consistent way to arrange logos that unites IOC entities, programmes, products and events. It creates a coherent visual rhythm to lock up designations with the Olympic rings - enhancing consistency, functionality and flexibility.

The system can be adapted for various orientations and applications, from large-scale to small screens. There are two logo system categories: Tier 1 for entities and Tier 2 for activities.



#### TIER 1 Lockups

Tier 1 lockups are for the International Olympic Committee and related entities such as IOC Television & Marketing Services SA and Olympic Broadcasting Services SL. They are typeset in Olympic Sans.

#### **Primary lockup**

This is the preferred version and should be used in most cases. The minimum size of the primary lockup is defined by the width of the rings: 8mm for print or 50px for digital.

#### Secondary lockup

This lockup should be used in small sizes or when larger text is appropriate in layout. The minimum size of the secondary lockup is defined by the width of the rings: 8mm for print or 30px for digital.

A vertical lock-up is available for special cases only.

Secondary lockup

Primary lockup



International Olympic Committee



#### TIER 1 CONSTRUCTION AND ISOLATION AREA

To maintain legibility, ensure that no elements crowd the surrounding space and that they do not sit uncomfortably close to the edge of a surface.

The isolation area that surrounds Tier 1 lockups corresponds to half the height of one ring.



#### Secondary lockup

Primary lockup



#### TIER 1 Construction and Isolation area (french)

To maintain legibility, ensure that no elements crowd the surrounding space and that they do not sit uncomfortably close to the edge of a surface.

The isolation area that surrounds Tier 1 lockups correspond to half the height of one ring.



#### Secondary lockup

Primary lockup




#### TIER 1 CONSTRUCTION AND ISOLATION AREA (BILINGUAL)

Bilingual lockups speak to a wider audience and offer a more sustainable option when creating printed materials. Bilingual lockups are available available in French first and English first arrangements.

To maintain legibility, ensure that no elements crowd the surrounding space and that they do not sit uncomfortably close to the edge of a surface.



Secondary lockup



#### TIER 1 Entities Primary Lockups

For ITMS, OBS and OCS, the full entity designation should always be displayed on any document or communication piece in addition to the logo: IOC Television & Marketing Services SA, Olympic Broadcasting Services SL and Olympic Channel Services SL.



IOC Television & Marketing Services



Olympic Foundation for Culture and Heritage



ing



Fondation Olympique pour la Culture et le Patrimoine



#### TIER 1 Entities Secondary Lockups

For ITMS, OBS and OCS, the full entity designation should always be displayed on any document or communication piece in addition to the logo: IOC Television & Marketing Services SA, Olympic Broadcasting Services SL and Olympic Channel Services SL.



Olympic Foundation for Culture and Heritage



Olympic Broadcasting Services



Fondation Olympique pour la Culture et le Patrimoine




### TIER 1 Flexibility

In professionally designed applications and templates, the designation may be separated from the Olympic rings to create space for, or align with, other elements along the grid.

This flexibility reduces visual noise around the Olympic rings and makes the communication feel more open — reflecting the personality of the Olympic brand.

For horizontal applications, the Olympic rings and IOC deisignation should always share the same height.

Aside from increasing functionality and elegance, this approach is also rooted in tradition. For the first century of the modern Games, the IOC designation appeared as a separate element, independent from the Olympic rings.



			International Olympic Committee

## TIER 1 Flexibility

The rings and designation should lock up with the grid. There should always be an equal relationship between the width or height. No objects such as photos, illustrations or graphics should enter the space between the rings and the designation.









X

#### TIER 2 Lockups

Tier 2 lockups are for IOC activities, including products, programmes and events. They are typeset in Olympic Headline. Examples include Olympic Day and Olympic Agora. There are three lockup arrangements for various layout and composition needs.

#### Horizontal lockup

The minimum size is defined by the width of the rings: 8mm for print or 50px for digital.

#### Horizontal one-line lockup The minimum size is defined by the width of the

rings: 8mm for print or 30px for digital.

#### Vertical lockup

The minimum size is defined by the width of the rings: 8mm for print or 50px for digital.



Horizontal one-line lockup


Vertical lockup

## **OLYMPIC AGORA**



#### TIER 2 Construction and Isolation area

The construction grid provides a consistent structure and visual rhythm. To ensure legibility, no elements may be placed nearby. The isolation area that surrounds Tier 2 lockups correspond to half the height of one ring.





Vertical lockup





Horizontal lockup

### TIER 2 FLEXIBILITY

In professionally designed applications and templates, the designation may be separated from the Olympic rings to create space for, or align with, other elements along the grid. Key elements such as rings, titles and photos should most often be locked to an edge of the grid.

This flexibility reduces visual noise around the Olympic rings and makes the communication feel more open — reflecting the personality of the Olympic brand.






# TIER 2 Flexibility

The rings and designation should lock up with the grid. There should always be an equal relationship between the width or height. No objects such as photos, illustrations or graphics should enter the space between the rings and the designation.





×





Art of the

Games 23.05.2021

Logo system

## **COLOURWAYS**

All versions of Tier 1 and Tier 2 lockups are only available in colour, black and white. Typography should be treated in black or white only. The full-colour version on white is the preferred version.







Black





White



International Olympic Committee



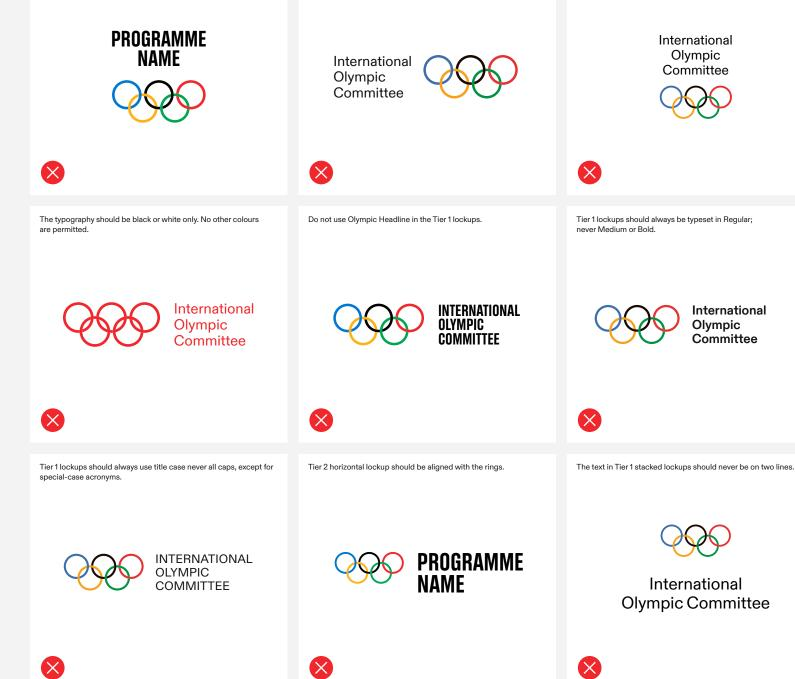
### **GUIDANCE**

Do not create new lockup arrangements.

In horizontal lockups, the rings should always be placed before the designation.

In stacked lockups, the rings should always be on top of the designation.

It is not permitted to alter the Olympic rings or lockups in any way.



DESIGNATIONS AND LABELS For third parties	Site of the Olympic Games	Site of the Youth Olympic Games	Host of the Olympic Games
Designation files can be downloaded from the Olympic Brand Centre. Please refer to the respective guidelines on designations and labels for guidance on how to use them.	SITE OF THE OLYMPIC GAMES	SITE OF THE YOUTH OLYMPIC GAMES	HOST OF THE OLYMPIC GAMES
	Sport in the Olympic Programme	International Federation recognised by the International Olympic Committee	Organisation recognised by the International Olympic Committee
	Sport in the Olympic programme	International Federation recognised by the International Olympic Committee	Organisation recognised by the International Olympic Committee
	Event organised with the support of the International Olympic Committee	With the support of the International Olympic Committee	
	Event organised with the support of the International Olympic Committee	With the support of the International Olympic Committee	

40

# TYPOGRAPHY

Olympic Headline Olympic Sans Olympic Serif Opentype features Tracking, kerning, Leading Paragraph alignment Rags and widows Line length Typography colour Combining typefaces

# **TYPOGRAPHY**

Typography is a key element of our brand. It works to maintain consistency, create clarity and provide equity to the brand as a global leader in sport.

A family of three exclusive typefaces brings a consistent visual tone to all things Olympic. Olympic Headline for short punchy titles, Olympic Sans for long titles and body copy, and Olympic Serif to bring a touch of tradition and elegance to the system. Inspired by sport and Olympic heritage, the type system was designed to maximise impact across digital and print while being easy to read, ownable and recognisable.

Each typeface supports over 200 Latin script languages and has designated non-Latin alternates, as well as a fallback font that should be used only if the Olympic typefaces are not available.



Typography

# **OLYMPIC HEADLINE**

Bold, athletic and proud. Olympic Headline contains capital letters only.

Olympic Headline was inspired by typography found throughout Olympic Games history, such as the Tokyo 1964 and Seoul 1988 emblems. Olympic Headline was designed in 2020 by Julien Hébert in Montreal, Canada.

**Bebas Neue Bold** 

Noto Sans CJK CS Bold Noto Sans CJK KR Bold

#### Fallback

Impact

#### **Non-Latin alternates**

Russian Chinese Korean Japanese Hindi

Japanese Noto Sans CJK JP Bold Hindi Noto Sans Devanagari ExtraCondensed Bold Arabic Noto Sans Arabic ExtraCondensed Bold

# UB 5 SI Δ Μ Р 57 QIIVIPI H

Typography

### OLYMPIC HEADLINE STYLES AND USE

Olympic Headline Regular Olympic Headline Regular Italic Olympic Headline Condensed Olympic Headline Condensed Italic Olympic Headline Compressed Olympic Headline Compressed Italic

#### Use

With looser spacing and wider proportions, Olympic Headline Regular is the most versatile style of this family. It may be used for short headlines of 12 words or less.

For extra impact, the condensed and compressed styles can be used for very short titles of six words or less.

The line-spacing (or leading) of Olympic Headline should always be set to extra tight.

Italics should be used only to emphasise certain words. They should not be applied to a full title for the sake of style.

Olympic Headline is used sparingly, and only in headings and text that we want to draw attention to throughout our digital portfolio. Olympic Headline should not be overused as it diminishes the typefaces impact.

#### Case

Olympic Headline is only available in uppercase.

#### Variable font

For professional designers, Olympic Headline is also available as a variable font: a single file that includes all styles. It allows for variations along two axes: width and slant. This format allows the designer to adjust the font to a specific need and is also useful for digital/interactive animations.

Typography

# HIGHLIGHTS OF THE OLYMPIC Flame-lighting ceremony

Olympic Headline Condensed

# WORLD RECORD

Olympic Headline Compressed



Olympic Headline Condensed Italic

# HISTORY OF THE ANCIENT GAMES

# **OLYMPIC SANS**

Clear, classic and Swiss-inspired, Olympic Sans is our workhorse typeface.

Olympic Sans is a contemporary interpretation of Akzidenz-Grotesk, a typeface designed in 1896, the same year that the modern Games were born. Olympic Sans was designed in 2020 by Fabian Harb in Basel, Switzerland.

#### Fallbacks

Arial Regular Arial Italic Arial Bold Arial Bold Italic

#### Non-Latin alternates

Russian	Roboto Regular
Chinese	Noto Sans CJK CS Regular
Korean	Noto Sans CJK KR Regular
Japanese	Noto Sans CJK JP Regular
Hindi	Noto Sans Devanagari Regula
Arabic	Noto Sans Arabic Regular

# Torch & Flame CANOE SPRINT #OlympicDay 3 July–11 August Burkina Faso $\rightarrow$ 2024 Events **PROGRESS!**

Typography

### OLYMPIC SANS STYLES AND USE

#### Styles

Olympic Sans Regular Olympic Sans Regular Italic Olympic Sans Medium Olympic Sans Medium Italic Olympic Sans Bold Olympic Sans Bold Italic

#### Use

Olympic Sans should be used for most text. It is the main voice of the Olympic brand.

In most cases, the Regular style should be used. The other styles allow for greater functionality and more flexibility.

Italics should be used only to emphasise certain words. Italics should not be applied to a full paragraph for the sake of style.

#### Case

Olympic Sans should be set in sentence case. All caps may be used very sparingly in specific applications such as table headers and small labels. The same applies to digital, as it is hard for users to scan large amounts of capitalised text. Olympic Sans Bold

# The Games of the XXIII Olympiad

Olympic Sans Medium with Latin character support

Czechoslovakian gymnast Věra Čáslavská made her Olympic debut at the 1964 Games in Tokyo, where she took gold medals in the all-around, the balance beam and the vault. At the 1965 and 1967 European Championships, she won every women's gymnastics event.

Olympic Sans Regular + Regular Italic

The Los Angeles 1984 Olympic Games, officially known as the *Games of the XXIII Olympiad*, were an international multi-sport event held from 28 July to 12 August 1984 in Los Angeles, California, United States. This was the second time that Los Angeles had hosted the Games, the first being in 1932.

ic Sans Regular		
RANK	PARTICIPANT	RESULT
01	Andre Myhrer Sweden	1:38.99
02	Ramon Zenhaeusern Switzerland	1:39.33
03	Michael Matt Austria	1:39.66
04	Clement Noel France	1:39.70

# **OLYMPIC SERIF**

Traditional, artistic and inspired by our heritage, Olympic Serif gives the brand a more editorial look and adds finesse where needed.

Olympic Serif is a contemporary interpretation of Oldstyle Roman type genre, and gives a subtle nod to the ancient Games. Olympic Serif was designed in 2020 by Seb McLauchlan in London, England.

#### Fallbacks

Georgia Regular Georgia Italic Georgia Bold Georgia Bold Italic

#### **Non-Latin alternates**

RussianSpectral RegularChineseNoto Serif CJK CS RegularKoreanNoto Serif CJK KR RegularJapaneseNoto Serif CJK JP RegularHindiNoto Serif Devanagari RegularArabicNoto Naskh Arabic Reguliar

# Larisa Latynina Coach & Athlete $\rightarrow$ Skateboarding apyeongchang Empowering you Opening Ceremony 27:05.64\*Boost

Typography

### OLYMPIC SERIF STYLES AND USE

#### Styles

Olympic Serif Regular Olympic Serif Regular Italic Olympic Serif Medium Olympic Serif Medium Italic Olympic Serif Bold Olympic Serif Bold Italic

#### Use

Olympic Serif should be used as a complement to the other type families. It is best used as feature text, such as pull quotes or titles in need of extra elegance. In addition, it can be used for longer text, as it has also been optimised for long reading experiences, but Olympic Sans should be considered first.

In most cases, the Regular style should be used. The other styles allow for greater functionality and more flexibility.

Italics should be used only to emphasise certain words. They should not be applied to a full paragraph for the sake of style.

In digital we favour Olympic Sans for body copy over Olympic Serif and maintain the use of Serif for feature text or pull quotes.

#### Case

Olympic Serif should be set in sentence case. All caps may be used very sparingly in specific applications such as table headers and small labels.

Olympic Serif has a special small caps character set available as an OpenType feature, as outlined on the following page. Olympic Serif Regular + Regular Italic

# Olympic Winter Games *Lillehammer 1994*

Olympic Serif Bold

# Olympic spirit

Olympic Serif Regular

Although the Olympic Games took place during the Bosnian War, the Bosnia and Herzegovina four-man bob team consisted of one Croatian, two Bosnians and a Serbian – the best possible example of the Olympic spirit at the worst of times. Olympic Serif Medium + Medium Italic

Johann Olav Koss won four Olympic gold medals. For his performance, he was named *Sports Illustrated* magazine's Sportsman of the Year.

# **OPENTYPE FEATURES**

OpenType features are accessible in professional design software. They allow fonts to behave smartly. This behaviour includes simple things, such as changing letters to small caps, or complex things like inserting alternates, ligatures or symbols.

The Olympic type families have unique OpenType features for advanced typography flexibility and behaviour.

#### Olympic rings

Type five zeros in between parentheses for the Olympic rings to appear.

#### Tabular and proportional numbers

When typesetting numbers in tables or a table of contents, use tabular numbers. Otherwise, use proportional numbers.

#### Superscript

When typesetting superscripts, use the OpenType feature to show the optically corrected figures.

#### Small caps

These should be used for acronyms, like IOC, or for titles that would stand out too much in all caps, but still need to be delineated from regular text. Case-sensitive forms

# (Arc-en-ciel) - (ARC-EN-CIEL)

Small capitals

# The Olympics - THE OLYMPICS

Contextual alternates

**(00000)** → **C** 

Fractions  $1/2 \ 3/4 \rightarrow 1/2 \ 3/4$ 

Contextual alternates

Slashed zero

 $6x2-5=7 - 6 \times 2-5=7$ 

0 - 6

Old-style numbers

0123456789 - 0123456789

Tabular numbers

# $\textbf{0123456789} \rightarrow \textbf{0123456789}$

Subscript numbers

 $CO2 \rightarrow CO_2$ 

Superscript numbers



# TRACKING AND KERNING

Tracking is the overall spacing between groups of letters, and kerning is the spacing between individual letter forms. The tracking of body text can usually be left as it was designed: 0 units of tracking.

The larger the text, the tighter the tracking should be. A maximum of 15 units of tracking can be subtracted for very large headlines.

For optimal readability, up to 10 units of tracking can be added to very small text, such as captions.

Kerning should always be left on the *Metrics* option, not *Optical*.

## LEADING

Leading is the spacing between lines of type. Choosing the appropriate leading or line spacing is very important to the reading quality and efficiency of the typography.

The larger the text, the tighter the leading should be.

The tracking is just right. In this example, tracking is at 0 units on all text.

The International

**Olympic Committee** 

The International Olympic Committee

(IOC) is a not-for-profit independent

committed to building a better world

1894, just under two years before the

era in April 1896, the IOC is the supreme

through sport. Created on 23 June

first Olympic Games of the modern

authority of the Olympic Movement.

In this example, the title size is 15pt with leading at 16pt, and the

The International

**Olympic Committee** 

The International Olympic Committee

(IOC) is a not-for-profit independent

committed to building a better world

1894, just under two years before the

era in April 1896, the IOC is the supreme

first Olympic Games of the modern

authority of the Olympic Movement.

through sport. Created on 23 June

international organisation that is

international organisation that is

WHO WE ARE

The leading is just right.

body size is 8pt with leading at 10.5pt.

The tracking is too tight.

#### WHO WE ARE

### The International Olympic Committee

The International Olympic Committee (IOC) is a not-for-profit independent international organisation that is committed to building a better world through sport. Created on 23 June 1894, just under two years before the first Olympic Games of the modern era in April 1896, the IOC is the supreme authority of the Olympic Movement.

×

The leading is too tight.

### The International Olympic Committee

The International Olympic Committee (IOC) is a not-for-profit independent international organisation that is committed to building a better world through sport. Created on 23 June 1894, just under two years before the first Olympic Games of the modern era in April 1896, the IOC is the supreme authority of the Olympic Movement.

#### WHO WE ARE

# The International Olympic Committee

The International Olympic Committee (IOC) is a not-for-profit independent international organisation that is committed to building a better world through sport. Created on 23 June 1894, just under two years before the first Olympic Games of the modern era in April 1896, the IOC is the supreme authority of the Olympic Movement.

The leading is too loose.

 $\times$ 

# The International Olympic Committee

The International Olympic Committee (IOC) is a not-for-profit independent international organisation that is committed to building a better world through sport. Created on 23 June 1894, just under two years before the first Olympic Games of the modern era in April 1896, the IOC is the supreme authority of the Olympic Movement.

X



Typography

# **PARAGRAPH ALIGNMENT**

Paragraph alignment refers to how the left and right edges of a paragraph align on a page.

Flush left creates strong alignment for the eye to follow, aiding readability and organisation. It is our standard for most typography across the Olympic brand because it is functional, modern, timeless and the most effective in information design and legibility.

Olympism is a philosophy of life, exalting and combining in a balanced whole the qualities of body, will and mind. Blending sport with culture and education, Olympism seeks to create a way of life based on the joy of effort, the educational value of good example, social responsibility and respect for universal fundamental ethical principles.

Paragraphs as well as most titles should be

left-aligned

1

This is a good rag.

Olympism is a philosophy of life, exalting and combining in a balanced whole the qualities of body, will and mind. Blending sport with culture and education, Olympism seeks to create a way of life based on the joy of effort, the educational value of good example, social responsibility and respect for universal fundamental ethical principles.

Avoid centre-aligning long paragraphs of text.

Olympism is a philosophy of life, exalting and combining in a balanced whole the qualities of body, will and mind. Blending sport with culture and education, Olympism seeks to create a way of life based on the joy of effort, the educational value of good example, social responsibility and respect for universal fundamental ethical principles.

Olympism is a philosophy of life, exalting and combining in a balanced whole the qualities of body, will and mind. Blending sport with culture and education, Olympism seeks to create a way of life based on the joy of effort, the educational value of good example, social responsibility and respect for universal fundamental ethical principles.

# **BAGS AND WIDOWS**

A rag is the uneven side of a paragraph - most often on the right side when text is left-aligned, as shown here. Always look for opportunities to improve rags. A good rag is one where the lines move in and out in small increments. A bad rag creates distracting shapes of irregular white space in the margins where line breaks are varied and inconsistent.

A widow is a short line or single word at the end of a paragraph. Watch out for widows and adjust line lengths with a writer to solve awkward breaks which can affect reading quality. In cases where it is not possible to respect these rules, hyphenation can also be a good solution. Only words that are eight letters or longer can be hyphenated. For more on hyphenation, refer to the IOC Style Guide.

Typography

Olympism is a philosophy of life, exalting and combining in a balanced whole the qualities of body, will and mind. Blending sport with culture and education, Olympism seeks to create a way of life based on the joy of effort, the educational value of good example, social responsibility and respect for universal fundamental ethical principles. Olympism is a philosophy of life, exalting and combining in a balanced whole the qualities of body, will and mind. Blending sport with culture and education, Olympism seeks to create a way of life based on the joy of effort, the educational value of good example, social responsibility and respect for universal fundamental ethical principles.

Olympism is a philosophy of life, exalting and combining in a balanced whole the qualities of body, will and mind. Blending sport with culture and education, Olympism seeks to create a way of life based on the joy of effort, the educational value of good example, social responsibility and respect for universal fundamental ethical principles.

This paragraph is perfectly typeset.

Olympism is a philosophy of life, exalting and combining in a balanced whole the qualities of body, will and mind. Blending sport with culture and education, Olympism seeks to create a way of life based on the joy of effort. the educational value of good example, social responsibility and respect for universal fundamental ethical principles.

Do not leave widows at the end of paragraphs.

X

**Olympic Brand Guidelines** 

International Olympic Committee



# LINE LENGTH

For optimal readability, it's important not to create lines of text that are too long or too short. Shorter text can fit in narrower boxes, while longer reading demands longer lines.

For long text, there should be between 40 and 70 characters per line. For shorter text, there should be between 30 and 50 characters per line.

These rules do not apply to titles.

## EMPHASIS

When emphasising words, always keep styles to a minimum to avoid interrupting the reader and adding noise. Refrain from using multiple styles to do the same thing in typography. Avoid using colour to emphasise words in body text, and never mix multiple colours.

Emphasis should be used sparingly. Trying to bring attention to too many elements in a text makes it more complicated.

Underlining should be reserved for hyperlinks and should not be used to place emphasis on a word or sentence.

In these two examples, the line length is just right.

Olympism is a philosophy of life, exalting and combining in a balanced whole the qualities of body, will and mind. Blending sport with culture and education, Olympism seeks to create a way of life based on the joy found in effort, the educational value of good example and respect for universal fundamental ethical principles.

Olympic House is a privately funded investment by the IOC in sustainability, operational efficiency and the local economy and local development. The estimated construction costs amount to CHF 145 million. Eighty per cent of the construction costs of Olympic House have gone to local companies and contributed to the development of local competencies. This investment will secure an asset owned with an increase in value for the IOC instead of cash out for rent higher than the value of the building over 50 years.

1

This is just the right amount of emphasis.

The International Hockey Federation (FIH) organised a week-long celebration of International Women's Day. A number of stories were published on the FIH website, highlighting the numerous activities by the FIH, its continental federations and national associations to promote the role of women on and off the hockey pitch.

In these two examples, the line length is too short above and too long below.

Olympism is a philosophy of life, exalting and combining in a balanced whole the qualities of body, will and mind. Blending sport with culture and education. Olympism seeks to create a way of life

based on the joy found in effort, the educational value of good example and respect for universal fundamental ethical principles.The goal of the Olympic Movement is to contribute to building a peaceful and better

world by educating youth through sport practiced without discrimination of any kind and in the Olympic spirit, which requires mutual understanding with a spirit of friendship, solidarity and fair play.

Olympic House is a privately funded investment by the IOC in sustainability, operational efficiency and the local economy and local development. The estimated construction costs amount to CHF 145 million. Eighty per cent of the construction costs of Olympic House have gone to local companies and contributed to the development of local competencies. This investment will secure an asset owned with an increase in value for the IOC instead of cash out for rent higher than the value of the building over 50 years.

This is far too much emphasis.

The International Hockey Federation (FIH) organised a week-long celebration of International Women's Day. A number of stories were published on the FIH website, highlighting the numerous activities by the FIH, its continental federations and national associations to promote the role of women on and off the hockey pitch.



# **TYPOGRAPHY COLOUR**

Most typography should be black or white. Tints of Olympic black from the extended palette may be used where additional hierarchy is required.

Headlines should appear in black or white in most cases, but may appear in an Olympic or medal colour on a white background. Body copy and other text should not use colour.

Do not use colour typography on photos.

Colour is used in digital typography to highlight interactivity for instance, applying blue to hyperlinks. To avoid confusion, colour is not applied to other forms of typography for web and mobile.

#### Body text should be black or white.

Headlines should be black or white in most instances.

2024

**IOC REFUGEE** 

**OLYMPIC TEAM** 

At the UN General Assembly in October 2019, confronted with the global refugee crisis that has seen an estimated 65.3 million people in the world displaced, IOC President Thomas Bach announced the creation of the Refugee Olympic Team to take part in the Olympic Games Rio 2016. Ten months on from the announcement, 10 athletes were competing alongside 11,000 fellow Headlines may be an Olympic or medal colour on a white background, with exception to digital pages where they are either white or black on a white or black background. Use white or black typography on photos.

#### GENDER Equality

Sport is one of the most powerful platforms for promoting gender equality and empowering women and girls. As the leader of the Olympic Movement, the IOC is taking continuous action to advance oender equality.

Great progress has been made in terms of balancing the total number of athletes participating at the Games; however, many other challenges and gaps remain. The IOC is working to address these inequalities through leadership development, advocacy and awareness campaigns, and by appointing more women to leadership roles within the administration and key qovernance positions.



Sport is one of the most powerful platforms for promoting gendre equality and empowering women and girls. As the leader of the Olympic Movement, the IAC Is ta king continuous action to advance gender equality. Great progress has been made in terms of balancing the total number of athletes participating at the Games, however, many other challenges and gaps remain. The IOC Is working to address these inequalities through leadership development, advocces and awareness

campaigns, and by appointing more women to

leadership roles within the administration and

key governance positions.

Body text should never be in colour.

GENDER

EQUALITY

Do not use multiple vibrant colours in close proximity.

2024 IOC REFUGEE OLYMPIC TEAM

At the UN General Assembly in October 2015, confronted with the global refugee crisis that has seen an estimated 65.3 million people in the world displaced, IOC President Thomas Bach announced the creation of the Refugee Olympic Team to take part in the Olympic Games Rio 2016. Ten months on from the announcement, 10 athletes were competing alongside 11,000 fellow

### OLYMPIC WINTER GAMES 2030


Olympic hosts can create powerful economic legacies. They include macro-economic indices such as increases in national GDP – USD 16.8 billion for the London 2012 Games, 35 billion for Sochi 2014 and 9.6 billion for 160 2016. Economic impact can also be measured in heightened global visibility and esterm, increases in tourism, and the creation of new skills and new jobs.

Do not combine colour text with colour backgrounds.



OLYMPIC Winter Games 2030

Olympic hosts can create powerful economic legacies. They include macro-economic indices such as increases in national GDP – USD 16.8 billion for the London 2012 Games, 9.5 billion for Sochi 2014 and 9.6 billion for Rio 2016. Economic impact can also be measured in heightened global visibility and estem, increase in tourism, and the creation of new skills and new jobs.





# **COMBINING TYPEFACES**

The typefaces may be combined in a variety of ways for different communication purposes.

#### **Section Titles**

Section titles should always be typeset in Olympic Headline, usually in its Regular weight, which should have 12 words or less. For very impactful section titles, Olympic Headline Condensed may be used for large titles of six words or less.

#### Headline

Titles may be set in any of the three type families. Olympic Headline Regular may be used for short titles of 12 words or less. For longer titles, Olympic Sans or Olympic Serif are great choices. The medium and bold weights are recommended.

Choose the most appropriate typeface to match the tone of your headline. For example, if making a bold statement, maybe Olympic Headline would be more impactful. For a more editorial or classic tone, Olympic Serif's elegance is more suitable.

#### **Kicker and Pull quotes**

These should be typeset larger than body text, and smaller than headlines. Olympic Serif is the perfect candidate for these uses as its details are magnified in larger uses.

#### Subhead

These may be set in any of the three type families. Subheads with more than 12 words should not use Olympic Headline. They should either be the same size as body text or slightly larger.

#### Body, Running Head, Folio and Caption

These elements should be set in Olympic Sans in all instances.

# SECTION

TITLE

This is the

This is the Kicker paragraph.

It sets the tone of the article and

expect from the rest of the page.

briefly describes what you can

Body text is the most common element

Therefore, how the body text looks will

have the most noticeable effect on the

that should be used for body copy is

of a document, forming it's main content.

appearance of a document. The only font

Olympic Sans Regular. Our Small Text size

of 9 points is perfect for most body text.

Headline

Classic

# SECTION TITLE

This is the

Headline

# ....



## THIS IS A VERY Short headline

This is the Kicker paragraph. It sets the tone of the article and briefly describes what you can expect from the rest of the page.

Body text is the most common element of a document, forming it's main content. Therefore, how the body text looks will have the most noticeable effect on the appearance of a document. The only font that should be used for body copy is Olympic Sans Regular. Our Small Text size of 9 points is perfect for most body text.

This is the Kicker paragraph.

It sets the tone of the article and

expect from the rest of the page.

briefly describes what you can

This small size of text should be used for Image captions, folio, and running head

Subhead

#### SUBHEAD

Body text is the most common element of a document, forming it's main content. Therefore, how the body text looks will have the most noticeable effect on the appearance of a document. The only font that should be used for body copy is Olympic Sans Regular. Our Small Text size of 9 points is perfect for most body text.

This small size of text should be used for Image captions, folio, and running head

54

This small size of text

Image captions, folio,

should be used for

and running head

Subhead

Standard

Dynamic

### COMBINING TYPEFACES EXAMPLE



Olympic House

### Facilities

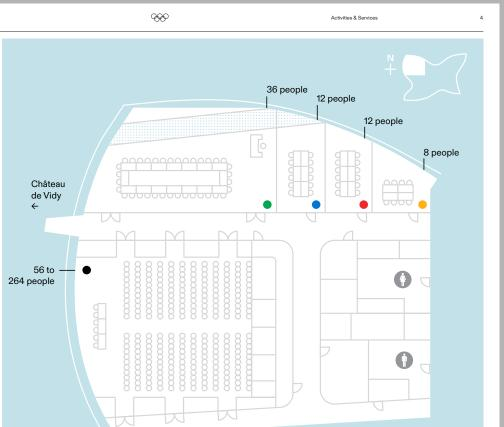
The conference centre of the Olympic House is located on the ground floor. It has a large modular meeting room the Stadium fully equipped for meetings and conferences and able to welcome up to 250 people, depending on the layout. All rooms have access to daylight through skylights.

The conference centre has 4 additional meeting rooms not modular located on north side. Rooms are named after upcoming editions of the Olympic Games:

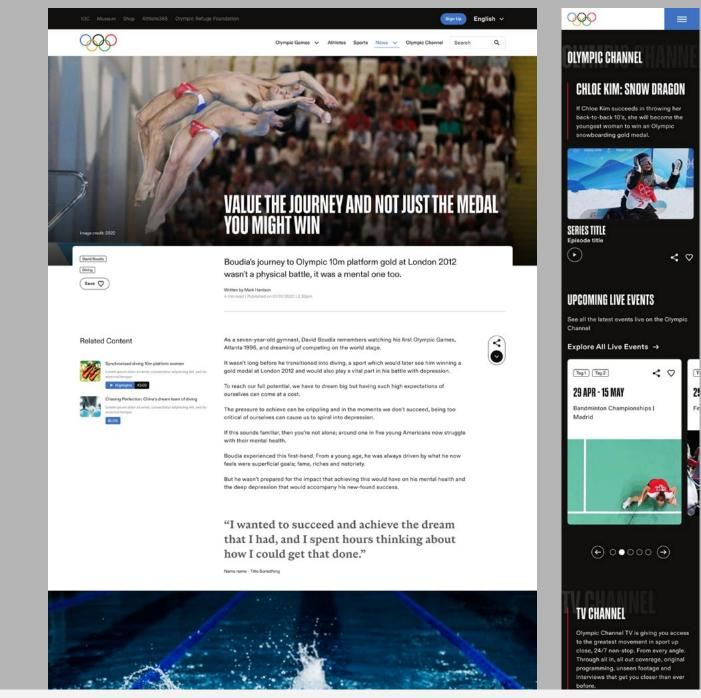
#### **Fixed meeting rooms**

<ul> <li>Tokyo</li> <li>Beijing</li> </ul>	
<ul> <li>Paris</li> <li>Milano Cortina</li> </ul>	12 people 

Multifunctional contro



### COMBINING TYPEFACES EXAMPLE IN DIGITAL



59

60 61

62 63

65

66


# **GRAPHIC DEVICES**

Field of play Field of play cropping Sport lines Combining graphics Guidance Modifying Applications

## **GRAPHIC DEVICES**

The graphic system expresses the Olympic brand through colour and geometry inspired by the Games. This provides a consistent way to incorporate Olympic colour into designs and

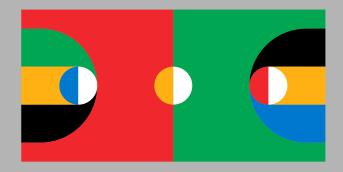
provides a bold visual without featuring a specific athlete or sport the way that a photo would. The system has three core elements: field of play graphics, sport lines and colour blocks.





# **FIELD OF PLAY**


A series of graphic patterns inspired by geometry from the field of play. Courts, jumps, fields, tracks and lanes. Lines that guide and transform the lives of athletes around the globe. Each is divided into and filled with Olympic colours to create a playful and artful interpretation of the Olympic stage. A visual representation of all nations coming together at the Games – the world united on the field of play.














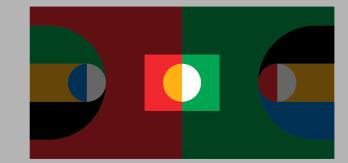
# **FIELD OF PLAY CROPPING**

In application, field of play graphics should be cropped to help decontextualise the specific fields, add flexibility to the system, and generate a dynamic range of simplified graphic elements.

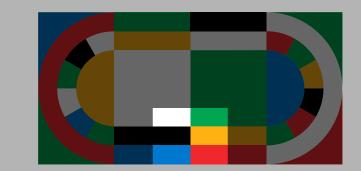
Crop along shapes and colour blocks within the artwork to create a consistent visual rhythm. The colours and orientation of the crops may be adjusted to fit within the layout and the surrounding elements. Avoid crops that could be misinterpreted as national flags.















# **SPORT LINES**

From swimming pools to athletics tracks, halfpipes to curling rinks, these simple lines offer a decorative complement to field of play graphics. Like many elements of the visual identity, they feel sporty and playful. Used in monochrome (one Olympic colour), they help offset the multi-coloured field of play graphics while offering another visual tool.

Sport lines may be applied in any primary Olympic colour.










# **COMBINING GRAPHICS**

By combining the field of play graphics, sport lines and colour blocks, the visual volume can be adjusted throughout all applications. This modular approach allows a lot of flexibility.

Colour blocks should always be filled with core Olympic colours and are useful to create space for branding or content.

Remember to keep a lot of white in your compositions, and always try to create alignment between the different graphic devices and typography.

Photographs (<u>Chapter 7</u>) and illustrations (<u>Chapter 8</u>) may also be combined in arrangements with graphic devices.





## GUIDANCE

When cropping and assembling field of play elements together, crop along shapes and colour blocks within the artwork to create a consistent visual rhythm. Alignment will strengthen and simplify the compositions.

Field of play artwork can be rotated in 90° increments only.







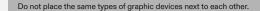


# **GUIDANCE**

each other.

When arranging graphic devices, do not place two of the same type of graphic device next to











 $\checkmark$ 


### MODIFYING


Basic modifications to field of play graphics are permitted to make allowances for the Olympic rings or typography. Do not add new elements or shapes within shapes. White should always be included in the composition. Always maintain the integrity of the artwork.

If including the Olympic rings in a composition, ensure they are applied to permitted background colours only.











# **APPLICATIONS**

When applying graphics, a generous use of either white or black helps ground the vibrant graphics and Olympic colours. The development of such products must be submitted to the IOC for approval.

When using graphic devices on digital interfaces, use them sparingly. As these elements are bright and bold, avoid combining with smaller components such as cards that feature frequently across the website, so they don't lose their integrity impact or detract from the content.







OLYMPIC Agora


# PHOTOGRAPHY

Representing diversity Style Action Emotion Heritage Editorial Photography in digital application Adding elements Post-processing

## **OLYMPIC PHOTOGRAPHY**

Olympic photography is like Olympic sprinting. In both pursuits, success and failure can be separated by hundredths of a second. But Olympic stories are about more than a moment, more than sport. They are about the journey; the lifestyle; the spectacle of the Olympic Games and the daily efforts and impact of the entire Olympic Movement.

By curating photographs, we build on the athlete journey and express how it feels when the world comes together to celebrate.



# **REPRESENTING DIVERSITY**

The Games feature sports, Olympians and fans from around the globe. The way we use images reflects this diversity.

Always choose images that respectfully portray individuals, and that do not reinforce stereotypes or use objectifying or sexualised imagery. For further guidance, please refer to the IOC Portrayal Guidelines for gender equal, fair and inclusive representation in sport.

When making selections, it is important not only to choose photos that have an aesthetic composition, but also to make sure to balance these four categories, especially if selecting multiple images:

#### Sport

Balance summer and winter sports, as well as individual and team sports.

#### Countries

Represent countries from each continent where possible.

#### Gender

The ratio of men and women should be equal whenever possible.

#### Ethnicity

Balance people of diverse backgrounds and ethnicities.



# **STYLE**

#### Composition

Be bold and striking. Highlight the subject and the action by keeping composition simple. Select photos that incorporate negative space to invite the eye to the main focus.

#### Angle

Mixing wide and close-up shots in layout builds visual interest and hierarchy. Straight, head-on shots as well as bird's-eye view can also create a clean and graphic sensibility.


#### Colour

Images should have deep blacks and crisp highlights, while holding shape and detail, never blown out. They should hold an edge if placed on white. Colour should feel natural and vibrant, not over-saturated. Images should look naturally white balanced, not stylised. Avoid colour effects and photo filters.


#### Themes

There are four main themes of Olympic images. Depending on the application, sometimes it will be best to balance all themes; other times it will be more useful to focus on one. The themes are:

- Action
- Emotion
- Heritage
- Editorial







# **ACTION**

Strength, finesse and agility are part of the excitement of the Games. Striking athletic expression can be found in both the athlete's body and face. Use artful images where the focus might not be on the athlete, but on movement itself.



Photography

# **EMOTION**

The Games move us. Our photography should do the same. Athletes helping each other, united in teams or celebrating victory are all good examples of moving moments that reflect the Olympic values.







Photography

#### HERITAGE

The Olympics have a rich history of inspiring achievements and iconic moments. Use historic photographs as an educational tool to teach and inspire future generations, or simply as a vector for emotion. Showcase historic performances and ceremonies and embrace the vintage feel of these images.




International Olympic Committee

Photography

#### **EDITORIAL**

Editorial photography illustrates a story through images. And the stories beyond the Games show how the Olympic brand is relevant yearround. Photography can provide a window into the activities of athletes, Olympic Partners and the IOC, including social development initiatives supported by the organisation.

Athlete lifestyle photography should always feel candid and reflect the unique aspects of the athlete and sport. Whether lifting weights at the gym, training along the street in their home town or listening to music before a competition — athletes should be set in their environment.







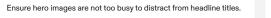


International Olympic Committee

#### **PHOTOGRAPHY IN DIGITAL APPLICATION**

When selecting images for digital use, be cogniscent of text placement and favour centrally focused images. In most instances, the top and bottom of the image will be where copy and metadata may be placed.

Accommodate for responsive screen sizes which may alter the aspect or crop of an image too, centrally weighted images will have the most likelihood of not being affected adversely by this.



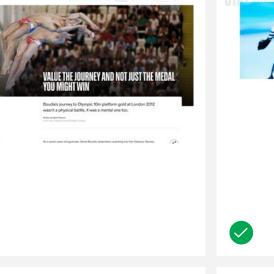
000

ten O

 $\checkmark$ 

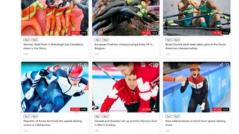
Favour central focused imagery.

Due to legibility, typography and digital elements such as tags and social icons are placed ontop of a gradient.



Barlan English v





X

Do not add any styling or effects to typography on top of photos.



YOU MIGHT LIKE

Do not place low contrast text ontop of photography




Do not use images with a focal point that is covered by text.



Boudia's journey to Olympic 10m platform gold at London 2012 wasn't just a physical battle, it was a mental one too. mounts Manhaman



X



75

X

## **ADDING ELEMENTS**

When adding branding and typography on top of a photograph, select images with lots of space and low visual noise.

If a busy photograph is important to the communication, use a layout that features the branding and typography in a separate location rather than on top of the photograph.

For more guidance, refer to the Still Images Guidelines.

Text and rings can appear on photographs as long as there is enough contrast for legibility.

Typography within templates can be rearranged to best accommodate a photograph.

If legibility is a concern, typography can always be placed on a white background.







X

Do not add any styling or effects to typography on top of photos.



 $\checkmark$ 

YOUR VISION DEPENDENT OLYMPIC WINTER GAMES

Do not place text on top of busy photographs.





X



76

X


 $\checkmark$ 

#### **POST-PROCESSING**

As a general rule, do not over process photographs. Olympic photography should feel people-centric, and any styling or effects that make photos feel supernatural is not encouraged.

Adding saturation and vibrance can give a photo more energy, but adding too much makes it unrealistic. Coverting to black and white can add a dramatic effect, while darkening an image, or part of an image, can help the photo interact with other elements such as logos and typography.

For more guidance, refer to the Still Images Guidelines.



Vibrance + saturation








Black and white

Original photograph



#### Original photograph





Corner of image darkened to increase visibility of rings.









 $\checkmark$ 

#### **POST-PROCESSING**

As a general rule, do not over process photographs. Olympic photography should feel people-centric, and any styling or effects that make photos feel supernatural is not encouraged.

Adding saturation and vibrance can give a photo more energy, but adding too much makes it unrealistic. Coverting to black and white can add a dramatic effect, while darkening an image, or part of an image, can help the photo interact with other elements such as logos and typography.

For more guidance, refer to the Still Images Guidelines.



Do not add unnatural styling or effects.





Do not add artificial colouring.





Do not blend images or create supernatural environments.









#### Original photograph

78

X

# ILLUSTRATIONS

Concept Style and Colour Illustration types Combining illustrations types Illustration types guidance Illustration index Cropping Applications Guidance

#### **ILLUSTRATIONS**

Illustrations are used to express an idea or message in an engaging way. They help tell the Olympic story, especially themes that are difficult to express with words. Unlike photography, illustrations can communicate without singling out a specific time, place or person.

Art and creativity have played a big role in Olympic history. From 1912 to 1948, art competitions were held alongside sport - with Olympic medals awarded to architects, poets and artists. Today, illustration helps communicate and connect in new ways.



## CONCEPT

Illustrations help tell a story and connect to Olympic ideas, old and new. They express themes, values and symbols associated with the Olympic brand.

When developing Olympic illustrations, always consider the concept and look for the most direct way to make the audience understand what you want them to feel and know. Avoid reinforcing stereotypes and, whenever possible, balance sport, countries, gender and ethnicity.



Illustrations

### **STYLE AND COLOUR**

Olympic illustration should be striking and impactful in its approach. Styles vary from geometric to hand drawn, simple to detailed. No matter the aesthetic complexity, illustrations should be clear – with the fewest unnecessary colours, shapes and lines to communicate effectively.

Colour plays an essential role in making illustrations feel Olympic. Use Olympic colours together in a single illustration or individually to bring more visual focus – especially when developing a series of illustrations.


Use extended colours to add accents, highlights and shadow. Never use extended colours in large areas – Olympic colours or medal colours should always be the most visually prominent.

Avoid gradients or overt effects in most circumstances. Olympic colours tend to be most powerful when pure.

The 17 illustrations shown in the following pages are strong examples of impactful Olympic illustrations. The style of these illustrations is not intended to be replicated or imitated. They should instead provide a guiding foundation for the overall approach to Olympic colour, simple lines/shapes and bold ideas when developing additional illustrations.









### **ILLUSTRATION TYPES**

Olympic illustrations can be used in a variety of applications and sizes, from large display illustrations to small spot illustrations. When developing an illustration, consider the context of how it will be used and develop a solution with the appropriate complexity. An illustration on the cover of a book will need to reflect the broad concept of the entire publication, while an illustration within its pages can represent a more specific idea drawn from the text. On this page, the three different types of illustrations and their uses are outlined.

The first type are display illustrations. These are the largest and are reserved for large formats and prominent places where the detail and colour can be fully appreciated.

The second type are spot illustrations, which are typically smaller and less detailed. They can also be close-cropped and have no background colour. These are often used within complex layouts next to supporting text. Spot illustrations can also be added to infographics to make complex data more engaging. For guidance, refer to <u>Chapter 10: Infographics</u>.

The third type are supporting icons, which are typically even smaller and less detailed. Icons are small and efficient at communicating, and when used almost like bullet points they can provide a visual cue and make text call-outs more striking and digestible.

#### Display illustration (book cover)

Spot illustration (infographic)



OLYMPIC FOREST IS EXPECTED TO ABSORB 200,000 T CO2

**OLYMPIC FOREST** INITIATIVE Supporting icons (sidebar) **OLYMPIC FOREST BENEFITS FOOD SECURITY** ECONOMIC SECURITY **CLIMATE ADAPTATION** 

Spot illustration (sidebar)

#### COMBINING **ILLUSTRATIONS TYPES**

The three different kinds of illustrations can also be used in combination with each other to create complex and engaging layouts, but care should be taken to use the correct type of illustration for the context you're working with.

An example is presented here that shows the best way of combining illustrations to create an effective layout. The information is clearly presented and a well defined hierarchy helps the reader easily navigate the large amount of information. In addition to the clear hierarchy, a consistent colour palette and illustration style has been used to ensure a harmonious page layout.

A – A spot illustration is used here to anchor the beginning of the text and communicates the central idea of the following content.

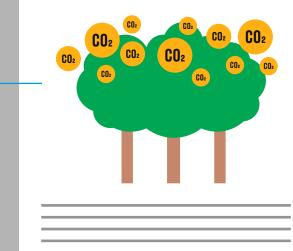
B - A series of icons is used here as bullet points to draw the readers eye to the important points that have been highlighted in the text.

C – A small spot illustration has been added to a doughnut-style chart to create an infographic. This connects the chart with the other illustration at the beginning of the page and continues the theme through all of the visual elements. It is noticeably less complex than the spot illustration at the beginning of the page as space is limited in the infographic and it could easily overwhelm the information.



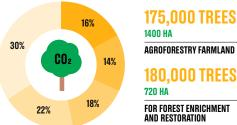
## **OLYMPIC FOREST** INITIATIVE

**OLYMPIC FOREST IS EXPECTED TO ABSORB 200,000 T CO2** 





#### 355,000 TREES / 2,120 HECTARES




180,000 TREES

FOR FOREST ENRICHMENT AND RESTORATION

#### **ILLUSTRATION TYPES GUIDANCE**

Display illustrations require a large amount of space to work effectively. Don't force a complex image into a small space where it will look cramped and out of place. Display Illustrations should always be given ample space.

Conversely, spot illustrations and icons should also be used in the right circumstances. Placing a simple icon or spot illustration on a book cover will not entice a reader or communicate the concept of the publication as well as a carefully developed illustration.




Give complex display illustrations enough room.



Do not use a simple spot illustration in a situation that looks too simple and uninteresting.

 $\checkmark$ 

 $(\mathbf{X})$ 



85

 $\times$ 

#### **ILLUSTRATION TYPES GUIDANCE**

Icons are most effective when they are simple and quickly communicate a single idea. If an icon is too complex or too many concepts are forced into a small space, this will confuse the reader. Additionally, do not use different styles of icons at the same time to ensure visual harmony and consistency. Try to use either outlined or filled shapes and choose between thick or thin line weights to make sure each icon belongs with its neighbour.


Charts are effective at simplifying complex information, and must not be overwhelmed by complex illustrations or images. When pairing an illustration with a chart to create an infographic, take care to complement and support the goal of the data being shown.

Use multiple icons which feel like they belong together. Use simple icons which clearly communicate a single idea. Use short and clear supporting titles

Ś

Use illustrations and icons in charts that support the content. Use headlines and typography which clearly support the information in the chart. Use a consistent and selective colour palette.

## 355,000 TREES / 2,120 HECTARES



Avoid using icons that are too complex or literal. Avoid mixing different icon styles and colours, and icons of differing complexity, at the same time. Avoid mixing different icon container shapes.

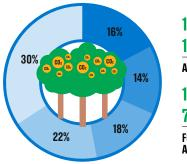
**FOOD SECURITY** 

**ECONOMIC SECURITY** 

**CLIMATE ADAPTATION** 

Avoid overwhelming charts by adding complex illustrations. Avoid using complicated and unnecessary design elements and unclear type hierarchies. Avoid using too many colours.

## 355,000 TREES / 2,120 HECTARES



X

175,000 TREES 1.400 HA

AGROFORESTRY FARMLAND

**180,000 TREES** 720 HA

FOR FOREST ENRICHMENT AND RESTORATION



**CLIMATE ADAPTATION** 

**ECONOMIC SECURITY** 

**POLICIES AND MANDATES** 

**FOOD SECURITY** 



Illustrations

#### **ILLUSTRATION INDEX**

Seventeen illustrations have been created for use across publications, digital, environment design and more.



Together by Francesco Ciccolella Themes: unity, solidarity, teamwork, togetherness, friendship, sport Versions: blue and green



**High Aspirations** by Francesco Ciccolella Themes: sport, achievement, inspiration, measuring human potential Versions: red, blue, green and yellow



Synchronised by Francesco Ciccolella Themes: unity, teamwork, solidarity, togetherness, sport



**Olympic Torchbearer** by Francesco Ciccolella Themes: optimism, hope, peace Versions: red, blue, green and yellow



**Olympic Torchbearer** by Francesco Ciccolella Themes: optimism, hope, peace Versions: red, blue, green and yellow



Celebrate Humanity by Francesco Ciccolella Themes: celebration, solidarity, achievement, unity, togetherness Versions: blue and green



Olympic Dove by Karan Singh Themes: peace, hope



Olympic Dove by Karan Singh Themes: peace, hope



Globe by Karan Singh Themes: togetherness, unity, peace, hope



Skater by Karan Singh Themes: progress, innovation, sport



Hands by Karan Singh Themes: unity in diversity, peace, hope, teamwork, solidarity



Winter Collage by Abbey Lossing Themes: achievement, performance, excellence, unity in diversity, sport



Flame by Karan Singh Themes: peace, hope, solidarity



Olympic Fans by Abbey Lossing Themes: uniting the world, togetherness, celebration, solidarity

Illustrations



Rock Climbing by Abbey Lossing Themes: progress, innovation, sport, equality

Olympic Brand Guidelines



Relay by Abbey Lossing Themes: athleticism, teamwork, sport



Summer Collage by Abbey Lossing Themes: achievement, performance, excellence, unity in diversity, sport

#### CROPPING

When cropping for different orientations, the meaning and spirit of the original illustration should be maintained.










## **APPLICATIONS**



õ

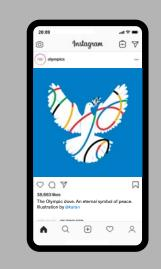
Instagram


V Q V

There is nothing like the excitment of an Olympic stadium. Illustration by @abbey

Q 🕀 🗢

38,663 likes







Illustrations

#### GUIDANCE

Always honour the intention of the artwork and concept when applying.






 $\bigotimes$ 

Do not rotate or alter the original intention of the concept.

Do not combine multiple illustrations.

 $(\mathbf{X})$ 

 $(\mathbf{X})$ 





# PICTOGRAMS

size

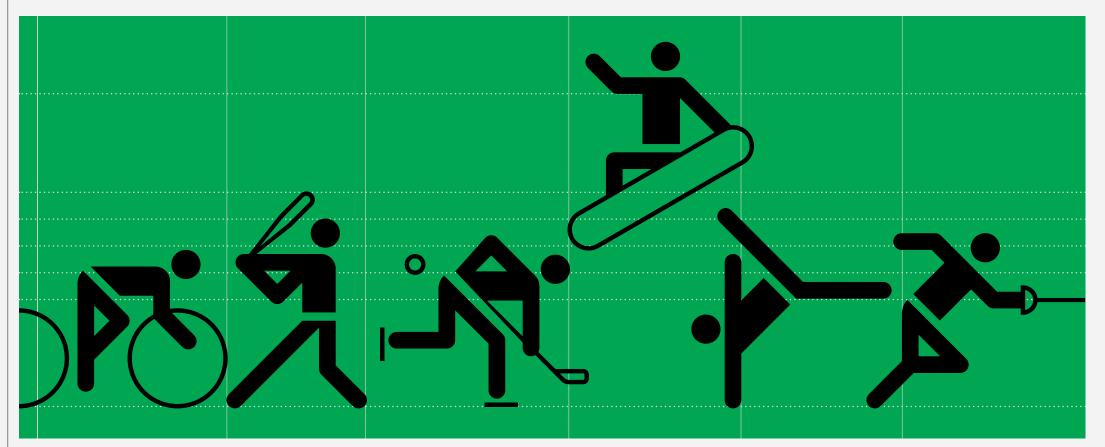
Universal pictograms
Construction, clear space & minimum
Summer sports
Winter sports
Demonstration sports
Functional Icons – Standard
Functional Icons – YOG
Functional Icons – TOM
Versions
Backgrounds
Pictogram Colour
Alignment and grid
Removing containers
Applications
Guidance

#### **UNIVERSAL PICTOGRAMS**

Pictograms are graphic icons used to communicate information without words and capture the spirit of each sport—all in a few simple lines and shapes.

They have been part of Olympic design programs since they were first introduced at Tokyo 1964. The icons were designed to speak to an international audience with diverse language and cultural backgrounds. Not only functional, they also adorned the field of play and became synonymous with Olympic identities. Since 1964, each Games has iterated on the pictogram system, evolving the style to reflect the host city.

The universal Olympic pictogram system introduced here builds on the groundwork of Olympic history with pure geometry and precise visual rhythm. A timeless approach built for the future.



Pictograms

#### CONSTRUCTION, CLEAR SPACE & MINIMUM SIZE

The human form provides a consistent and dynamic foundation for the extensive system of sport pictograms. The figure is built off a grid with uniform line weights and geometry. Joints are set at 45° and 90° angles to create an orderly, functional and attractive visual rhythm.

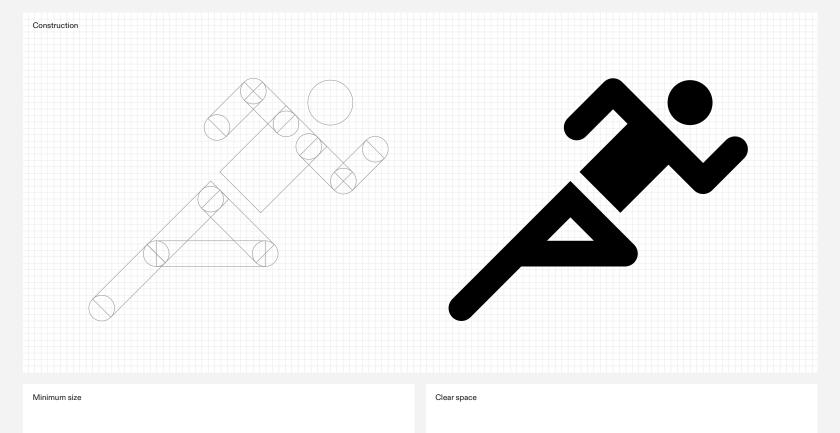
The same grid and approach is used in the construction of all functional icons introduced later in this chapter.

#### Minimum size

The pictograms have been designed to retain high legibility across print and digital at a range of scales and distances. Visual integrity should be maintained at all times and will vary depending on the scale and resolution. Minimum size for pictograms is 5mm / 20 pixels.

#### **Clear space**


The clear space [1/8 X] represents the minimum safe area around a pictogram in application. This area should be kept free of other graphic elements, including other pictograms.





#### **SUMMER SPORTS**

There are 75 pictograms representing summer sports. They include sports from all editions of the Olympic Games and Youth Olympic Games, as well as sports which are not in the Olympic programme.

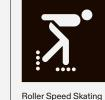


#### **SUMMER SPORTS**



Polo







Roque Croquet



Rowing



Rugby



Rugby Sevens



Sailing



Skateboarding



Rackets

Surfing

Water Polo



Sport Climbing

Swimming

( )

Table Tennis

Wrestling

Taekwondo

ဂိ

Tennis









Tug of War

Volleyball



10 Ц

Water Motorsports

Weightlifting

Wushu





95



0

Trampoline

Triathlon

Shooting

#### **WINTER SPORTS**

There are 18 pictograms representing winter sports. They include sports from all editions of the Olympic Winter Games and Winter Youth Olympic Games, as well as sports which are not in the Olympic programme.



#### **DEMONSTRATION SPORTS**

Budo

There are 14 pictograms representing summer and winter demonstration sports. They include sports which featured as demonstration sports from all editions of the Olympic Games and Olympic Winter Games.







Canne





French Boxing



Gliding



Korfball



Roller Hockey



Skijoring



Sled Dog Racing

Bandy



Speed Skiing

Swedish Gymnastics Water Skiing

Eisstockschießen

Winter Pentathlon



#### FUNCTIONAL ICONS STANDARD

There are 95 functional icons for various uses from digital to wayfinding, including common Olympic themes.

Accreditation	Achievement	Anthem/Music	Approved	Article/Newspaper	Athletes	Athlete Education	Athlete Role Model	Camera	Cities
Click Here	Cloud	Contract	Culture	Document	Download	Education	Email	Equality	Event
Excellence	Fair Play	Festival Sites	File	Fixing	Friendship	Gender Equality	Health	Hierarchy	Human Rights
ldeas	IFs	Inclusion/Diversity	Laptop	Learn & Share	Legacy	LGBTQI+	Livelihood	Local Communities	Location
Mental Health	Mission	Mobile Phone	MRH	NOCs	Non-Binary/ Gender Fluidity/ Gender Inclusion	Verticity	OCOGs	Olympic Flame	Olympic Medal

## FUNCTIONAL ICONS STANDARD



#### **FUNCTIONAL ICONS** YOG

There are 187 functional icons which have been developed especially for the Youth Olympic Games.


They can be used for any expression of the Olympic brand.




100

Bar

#### FUNCTIONAL ICONS YOG



#### FUNCTIONAL ICONS Yog



#### FUNCTIONAL ICONS Yog

Security Check	Security Scan	Shop - General	Shop - Retail	Shower	Stuttle Shuttle Bus	Shuttle Bus Accessible	Slippery	Small Bag / Backpack	Snacks
Soft Drink	Stairs	Stroller Storage	SUGAR Sugar Free	Taxi	Taxi-Accessible	Telephone	Ticket Box Office	Ticket Resolution Office	Toilets
Toilets Accessible/Unisex	Toilets - Men	Toilets - Women	Tools Of The Trade	Train	Trash Bins	Uneven Terrain	Use Trash Bins	Vegetarian	Vending Machine
<b>Video Games</b>	Waiting Room	Walk	Warm-up Area	Water Bottles	Wi-Fi	YOV Youth Olympic Village			

#### FUNCTIONAL ICONS TOM

There are 71 functional icons which have been developed especially for the Olympic Museum.

They can be used for any expression of the Olympic brand.



## FUNCTIONAL ICONS TOM





#### VERSIONS

Pictograms are available with an outlined container and filled container. Each is provided in black and white. Functional icons are also available without a container. Outlined, black

Filled, black









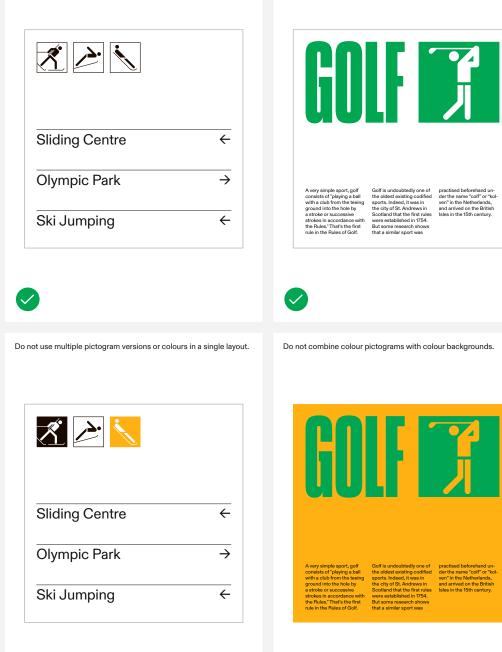
Black or white pictograms may appear on any primary or medal colour from the Olympic palette as shown here.



#### **PICTOGRAM COLOUR**

Pictograms should be black or white in most instances. In specific cases where the use of colour provides particular functional or aesthetic benefit, pictograms may be filled with an Olympic or medal colour when appearing on a white background only.

When placing pictograms on a photograph, ensure legibility is maintained. Do not use colour pictograms on photos.



Pictograms should be black or white in most instances.

In certain cases where colour provides particular functional or aesthetic benefit, pictograms may be filled with an Olympic or medal colour on a white background only.

Use white or black pictograms on photos.



Do not use colour pictograms on photos.





Pictograms

## **ALIGNMENT AND GRID**

The size of the pictograms should have a proportional relationship with the size of the Olympic rings and typography in layout. In many cases, the size of the pictograms should align with the rings or text line heights — most often one, two or three lines of type.

When arranging multiple pictograms, use a consistent grid and style that relates the rest of the design. Do not mix different versions, colours and sizes in a single layout.







## **REMOVING CONTAINERS**

Where more creativity and flexibility is desirable for feature applications, sport pictograms may be used independently from their outlined or filled containers.

Any cropped elements, such as equipment or environment lines, should be arranged to bleed off the edge of the composition.

If arranging multiple sports, the scale of each pictogram should be consistent.









The spacing of the container should often be maintained in the composition.



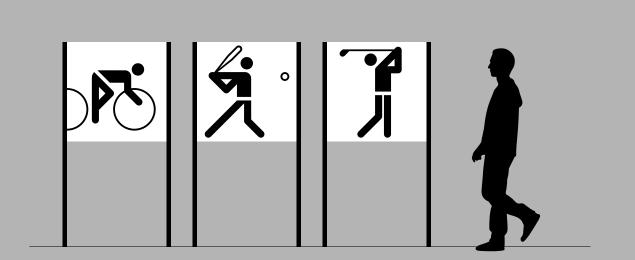




## **APPLICATIONS**






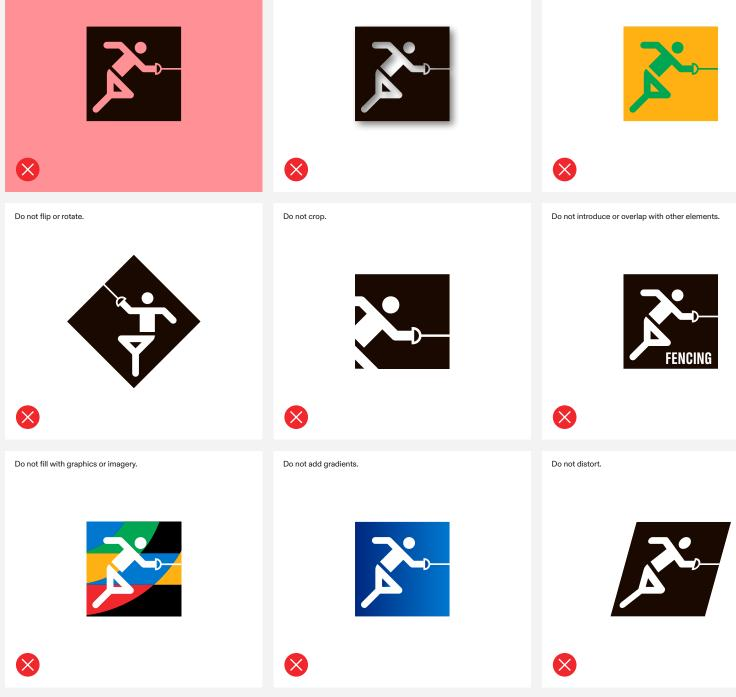


| 111

### GUIDANCE

Pictograms should not be altered in any manner unless otherwise specified. These are examples only and are not exhaustive.







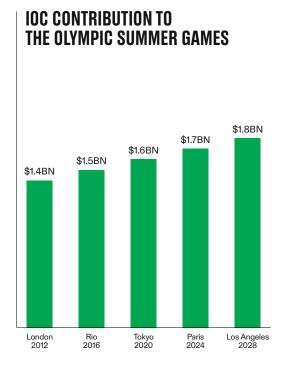
## INFOGRAPHICS

Highlighting data Part-to-whole charts Comparison charts Infographics examples Infographics with icons Infographics guidance Maps

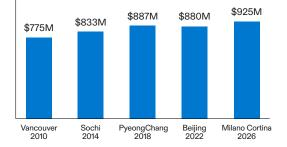
#### **INFOGRAPHICS**

Infographics are graphic representations of information and data. They are designed to help simplify dense or complex information, allowing patterns and trends to emerge, and making it easy

to compare data and use it to tell a story. Infographics should always be organised, structured on a grid and easy to understand.



#### IOC CONTRIBUTION TO THE OLYMPIC WINTER GAMES



## **HIGHLIGHTING DATA**

There are many ways to express data without the use of complex graphics. Highlighting key figures with the Olympic Headline typeface or presenting them in tables offers a very readable and elegant way to format dense data.



Simple table Compares, ranks or displays multiple piece of data

Lorem Ipsum	ABC
Dollor Sit	DEF
Amet Callebum	GHI
Ipsum Dollor	JKL
Sit Amet	MNO

#### Complex table

Number (single)

Highlights a number

Compares, ranks or displays multiple pieces of data

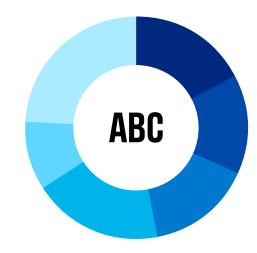
#### TABLE TITLE EXAMPLE OF INFORMATION

Example of	f data	Competit	ion Venues	3										
		Venue number	Venue name	Name of zone (if applicable)	Name of cluster	Seating bowl capacity	Standing area capacity	Total gross capacity	Temporary seating capacity	Legacy seating capacity	Current use	Post- Games use	Games-time wa (if required)	arm-up capacity
						capacity	Capacity	Capacity	Capacity	capacity		use	Number of fields of play	Brief description
Biathlon	Biathlon	İ			ĺ					ĺ			ĺ	
Bobsleigh	Bobsleigh													
	Skeleton													
Luge	Luge													
Curling	Curling													
Ice Hockey	Ice Hockey													
Skating	Short Track													
	Figure Skating													
	Speed Skating													
Alpine Skiing	Downhill													
	Super-G													
	Giant Slalom													
	Slalom													
	Alpine Combined													
	National Team Event													

#### PART-TO-WHOLE CHARTS

Part-to-whole charts show how partial elements add up to a total.

**Pie** Expresses portions of a whole. **Doughnut** Expresses portions of a whole while highlighting the overall data.

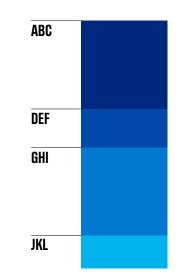


#### Sunburst

Compares variations between multiple pieces of data in proportion to the whole.

Grader Expresses multiple points of data in proportion to the whole.





#### COMPARISON Charts

Comparison charts compare data between multiple distinct categories.

Grouped bar Each group compares multiple data points. **Stacked bar** Each stack compares two data points. Stacked area Expresses and compares data variation.










Lines Compares, ranks or highlights variations.

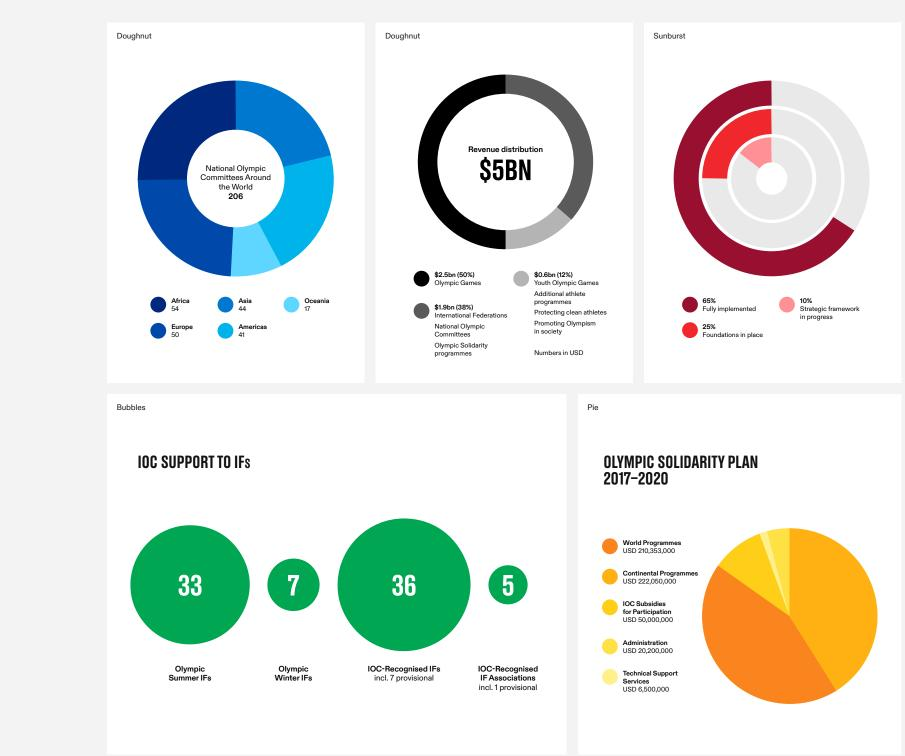


ABC



ABC DEF GHI

#### INFOGRAPHICS EXAMPLES



#### INFOGRAPHICS WITH ICONS

Icons, such as those presented in <u>Chapter 8</u>, and spot illustrations may be used to highlight information or data. The theme of the artwork should correspond to the data.

A spot illustration is an illustration used by itself, usually to accompany text, but not as large as a feature illustration. When developing spot illustrations, look for the most direct way to make the audience understand what you want them to feel and know. Spot illustrations should be clear — with the fewest unnecessary colours, shapes and lines to communicate effectively. Olympic colours or medal colours should always be the most visually prominent.



60% Reduction in water usage at Olympic House

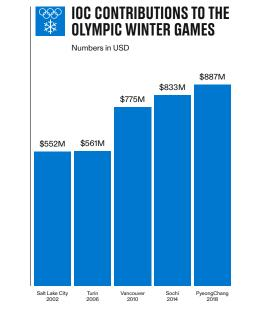


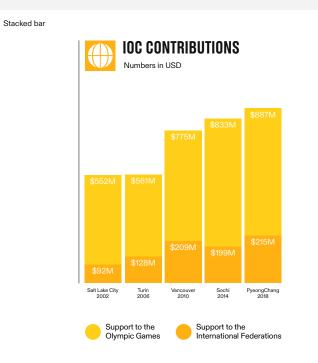
**48%** Female participation at the Games, the highest ever





204M People participated in the 2012 Cultural Olympiad

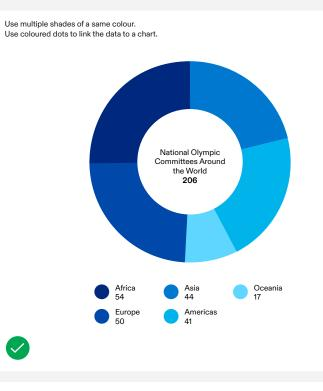




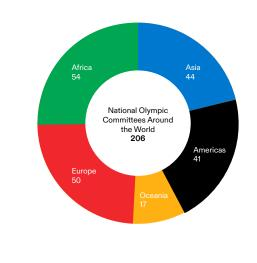
Bar

Icons + statistics

#### INFOGRAPHICS GUIDANCE



Avoid using multiple Olympic colours in a single chart. Avoid putting data on top of the chart.



Avoid using Olympic Sans to highlight numbers. Avoid using multiple Olympic colours to highlight numbers.

 $\checkmark$ 

Use Olympic Headline when highlighting numbers.



120

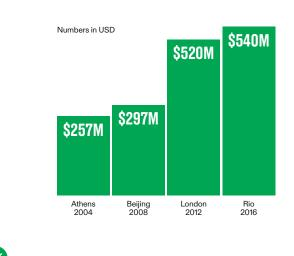
 $\mathbf{X}$ 

#### INFOGRAPHICS GUIDANCE

Use tight and consistent spacing between each bar. Use a single colour for all bars. Use light grey full circles as the background of the graph. Use multiple shades of the same colour. Use consistent tight spacing between each round of the graph.

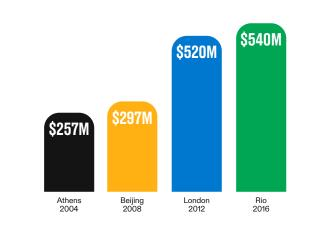
 $\checkmark$ 

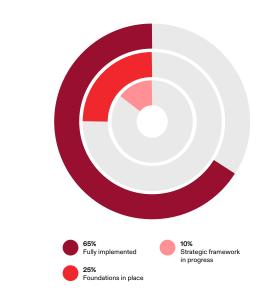
X



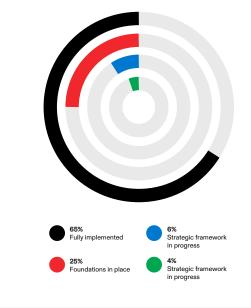


Avoid multiple Olympic colours in a single graph. Avoid using round corners on the bars.





Avoid mixing and matching multiple colours from the Olympic colour palette in the same graph. Avoid spacing out the circles. Avoid using more than three circles.

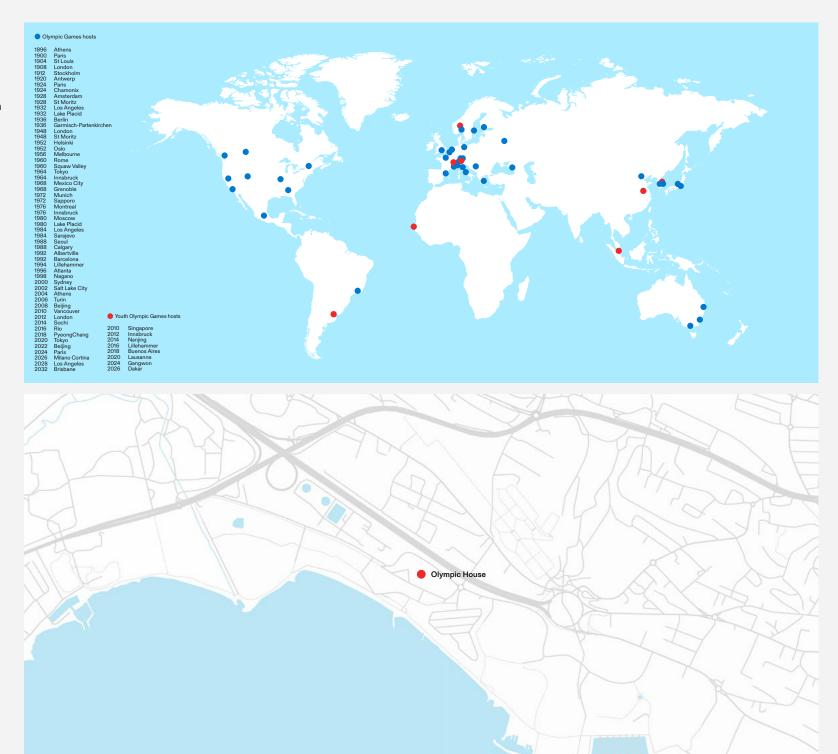


121

 $(\times)$ 

#### MAPS

Neutral colours are used for maps so that any infographics which may appear over the top can be easily read.





# COMPOSITION

Grids and formats Digital grids and formats Rings and alignment Fine lines A4 portrait layouts A4 landscape layouts Display layouts Digital layouts Spacing in digital Layering digital components

#### **COMPOSITION**

The composition system helps professional designers create elegant and sustainable design across all touchpoints. By using simple, structured grids and utilising design templates, the system stays flexible and easy to apply — and a bold use of space allows for inviting forms of expression, in line with the personality of the Olympic brand.



## **GRIDS AND FORMATS**

Grids help maintain an underlying structure and elegant ratios. They are an essential aspect of Olympic design. The following underlying grids should be used for all communications.

For further guidance and template files, please refer to the IOC Publication Guidelines.

#### Margins

In most applications, the margin should be equal on all four sides. Printed double-page spreads are an exception where extra margin space is needed in the middle of the document to ensure good readability.

Tight margins are part of the Olympic brand. In-house printers for documents such as stationery may need slightly larger margins.


On digital interfaces, margins are only equal on left and right sides with no margins at the top and bottom of the page. See grids and formats in digital section for more details.

#### Columns/Column gutter

For each page, create a set number of columns. For complex layouts, 12 columns is a good starting point as it can be divided by 2, 3 and 4. Depending on the format, these numbers may need to be adjusted.

The column gutter is the space between columns. For standard A4 documents, 5.5mm gutters are optimal. For digital layouts, such as presentation documents or social media publications, slightly larger gutters will be needed to ensure a comfortable reading experience.

A4 portrait 210 × 297 mm	12-column grid 7mm margins 5.5mm gutters	A4 Landcape 297 × 210 mm	12-column grid 7mm margins 5.5mm gutters
Instagram post	4-column grid	Presentation doc	cument 12-column grid
1080 × 1080 px	70 px margins 70 px gutters	1920 × 1080 px	35 px margins 35 px gutters



## **DIGITAL GRIDS AND FORMATS**

Digital interfaces are designed to a 8px grid, designing to multiples of 8. This applies within components as well as the overall page.

We design for and accomodate 4 page sizes for digital.

Margins are only applied to the left and right of the page, not the top and bottom.

Extra Large 1600 px wide	12-column grid 104 px margins 24 px gutters	Small 375 px wide	4-column grid 16 px margins 16 px gutters
Large 1025 px wide	Medium grid     Medium of -column grid       24 px margins     577 px wide     32 px margins       24 px gutters     24 px gutters     24 px gutters		

## **RINGS AND ALIGNMENT**

Just like in the logo system, the size of the rings will impact the size of typography in all Olympic layouts. The size of the rings should align with text line heights — most often one, two or three lines of type.

On digital interfaces, the logo should centrally align with the navigation element rather than the text height.

	TITLE OF The document		
THE	Auxiliary text goes here		
TAGLINE			
$\bigcirc \bigcirc \bigcirc$	Olympics Games ✔ Athletes Sports News ✔ Olympics Channel Search		

### **FINE LINES**

Lines are used to organise information and subdivide layouts. They reinforce the grid and are an essential part of the Olympic brand. They can be placed vertically or horizontally and should be contained within the grid. They should never extend past the margins of a layout.

#### Size

Most commonly used at 0.3pt (like the line on the left of this text block), thin lines may be optically adjusted to best suit a particular application. They should never be thicker than the body text weight.

#### Colour

Lines are most commonly used in black. They can also be white when used on a darker background, or a 50% tint of black when black is too stark. Colour is permitted in very few cases, most notably in digital and only as an accect along side text, never as a devider. Vision, Games concept and legacy

666

The Olympic Games have the power to deliver long-lasting benefits that can positively impact a community, its image and its infrastructure. To take full advantage of the opportunities that hosting the Olympic Games and Paralympic Games can provide, clear objectives must be in place for what you want the Games to deliver to your citizens, city, region and country. And to be truly sustainable, these objectives must align with your long-term development planning and goals.

15

## GAMES Experience

23

<del>680</del>

Athlete experience is at the heart of the Olympic Games. The success of the Games depends on their performance, so ensuring the best possible conditions for them both on and off the field of play is critical.

This begins with the Olympic Village(s), which ideally should be close to the competition and training venues to limit travel times. It also extends to the athletes' participation at the Opening and Closing Ceremonies and the creation of opportunities for Olympians to come together in a spirit of celebration. One effective way to ensure an optimal athlete experience is to involve them in the decision-making process from the very beginning, with roles in the planning and delivery of the Games, and an Athletes' Commission within the Organising Committee. The spectator and fan experience is also crucial to the success of the Games. The Games provide an experience that is mode

profound and impactful. Spectators and fans do not simply watch the Games; they experience them through a variety of initiatives before and during the event that provide authentic opportunities to participate in the heart of the action.

Some initiatives are already well established, such as the Torch Relay and the Opening and Closing Ceremonies, while others such as open warm-ups, mass events, sports initiation programmes and open days are under development. Many activities are free, making the Games even more accessible for everyone. Other activities are amplified through online platforms to connect the physical with a digital experience.

~

### **OLYMPIC RESULTS**

Lorem ipsum dolor sit amet, consectetur adipiscing elit, sed do eiusmod tempor incididunt ut labore et dolore magna aliqua. Eget sit amet tellus cras adipiscing enim eu turpis egestas.

### SALT LAKE CITY 2002

#### **BEIJING 2008**

Lorem ipsum dolor sit amet, consectetur adipiscing elit. Maecenas varius orci elit, at finibus purus euismod nec. Aenean consequat risus condimentum, porta risus sit amet, pharetra ipsum.

EVENT é	SPORT & RESULT &
Extra long name of evetn goes in here	Voltyball 🚺 Gold XXXXXX
Extra long name of evetn goes in here	Vollyball 1 Gold XXXXX
Extra long name of evetn goes in here	Voltyball 🚺 Gold XXXXX

## **A4 PORTRAIT LAYOUTS**

A4 portrait is the official format for printed publications. Here are a few layout options.

Note how the underlying grid keeps all the typographic elements in proportion with one another, using the Olympic rings as the base measure for all those proportions.

For further guidance and template files, please refer to the IOC Publication Guidelines.


#### Covers


Margins: 7mm Number of columns: 12 Column gutter width: 5.5mm

#### Inside facing pages

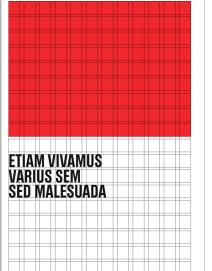
Top, bottom and outside margins: 7mm Inside margins: 14mm Number of columns: 12 Column gutter width: 5.5mm











	m vel pellentesque	VedBulanceShots et augus tabus contents at annet at annet tabus
		at anot all and tables
tempus, lacus massa	vehicula turpis,	Custoffer eget dorsecto est. Data sillament porti.
id feugiat tortor leo e	t odio. Aliquam erat	1 11 11 11
volutpat. Nullam in r	head has Baland	
molestie mauris conv	allie enecipit place	
		1 11 11 11
rat. Maecenas pellent	esque sed arcu	
Lorem ipsam dolor sit amet, dordect	Pressent blandit, forem vel to pellen-	Sed in ribh id fells tincidunt blendun
tetur adipiscing elit. Phasellus at pellen	tesque tempus, ladus massa à véhicula	Curabitur eget consectetur est. Duis
teaque maximus leo ac fermentum.	turpis, ida feugiat tortor leo et odio.	sit amet porttitor augue. Integer viverr
Pellentesque id ligula nec nunc tempus	Aliquare erat volutpat, Nullarr into mat	laculis risus, a semper quam aliquam
condimentum. Doned fermentum act	Es est. Etiam molestial mauris aquis	kd. Etiam varius nulla lorem, sed tempo
cumaan nial vel gravida. Donec ullamat	convalla suscipito piscerat. Mascenas	metus fringilla ac. Nam posuere nec
corper in velit eu pharetra. Suspen tincidurit, riisi vel semper ornare, duida	pellentesque sed arca pretium ultri. Nunc condimentum elementum lacus.	mauris id fringilla. A hac habitasse plat a dictumst, Integer pharetra at justo
tincidurit, rica vel semper ornare, duida Ibero vehicula est. iadulis ultriciais	Nunc opnomentum elementum lacus, sit emet placerat elst interdum vitae.	a dicturest Integer prevente al justo idan porta. Lorem insum dolor al eme
diam nulla at nisi. Mauris bibandum leo	Vestibulum acti lectus et augue luctus	consectetar adipiscing elit. Sed situ
id velit dosuere, utaliquet duiladreet.	acelerisque sit amet sit emet tellus.	emet porta erat, quis blandit risi. Nulla
Fusce dictum semised nunc auditia	accountered at an at a mile at the	diam nil suscinit sed intention sed
cursus. Sed ut egestas turpis, in cursus	Sed sodates dapitus dui, vitae ultricies	posuere depibus ex.
mi. Integer a malesuada ex, ac iaculis	ex. Vivemus tristique diama feuglat.	
velit. Suspendisse finibus odie lorem.	interdum velit sed, didtum nunc, Meuria	Pellentesque id Egula nec nunc tempu condimentum. Donec fermentum act
Sed sodeles depibus dui, vitee ultricies	elit libero, verius quis tellus a, suscipit	
ex. Vivamus triatique diama fauglat,	sodales fells. Aliquam dignissim non	cumaan niel vel gravide. Donec ultama
interdum velit sed, dictum nunc. Mauris	enim vulputate vestibulum. Proin iaculis	corper in velit eu pharetra. Suspen
elit libero, varius quis tellus a, suscipit	luctus veilt sit amet rhoncus sidamet. Sed in nibh id felistincidunt bibendum.	tincidurit, risi vel semper ornere, duide
sodales fells. Aliquam dignissim non enim vulputate vestibilium. Pibiri iaculis	Sed in high id heis tripdunt bibendum. Curabitur eiget consectetur est. Duis	Ebero vehicula est, iadulis ultricies diam nulle at nisi. Mauris bibendum le
enim vulputate vestibulum. Promacula luctus velitisit amet rhoncus	sit erret portition augus, Integer viverna	id velit dosvere, ut aliquet duilagreet.
fuctus ventisit amet monicus.	iaculia risus, a semper quam aliquam	Fusce dictum sem sed nunc sagittis
Praesent blandit, lorem vel to pellen-	id. Etiam varius nulla lorem, sed tempor	cursus. Sed ut egestas turcis, in cursu
feaque territous, ladus massa à vehicula	metus fringilla ac. Nam posuare hec	mi. Integer a maleauada ex, ad acufa
turpis, ida feugiat tortor leo et odio.	meuris id fringille. A hac habitasse plate	velit. Suspendisse finibus odie lorem.
Aliquem erat volutpet, Nullem into mat	a dicturnat, Integer pharetra at justo	Sed sodales dapibus dui, vitae ultricie
tis est. Étiam molestie mauris aquis	idan porta. Lorem ipsem dolor sit arret,	ex. Vivarnus tristique diama feuglat,
convella suscipito placerat. Mascenas	consectetur adipiscing elit. Sed situ	interdum velit sed, dictum nunc. Maur
pellentesque sed arcu pretium ultri.	amet porta erat, quis blandit risi. Nullat	elit libero, varius quis tellus a, suscipit
Nunc condimentum elementum lacus,	diam nil, suscipit sed interdum sed,	sodales fells. Aliquam dignissim non
sit amet placerat est interdum vitee.	posuere dapibus ex.	enim vulputate vestibulum.
Vestibulum acti lectus et augue luctus acelerisique ait amet ait amet tellus.	Lorem ibsum dolor sit amet, consect	
scelensique sit amet sit amet tellus.	tetur adipiscing elit. Phasellus at pellen	
Sed in nibh id felia tincidunt bibendum.	tesque maximus lejo ac fermentum.	
Curabitur eget consectetur est. Duis	Pellentesque id liquianec nunc tempus	
sit amet porttitor augue. Integer viverra	condimentum, Doned fermenturh act	
lacula rauk, a semper quam aliquam	cumsari nisi vel gravida. Donec ullamet	
d. Etiam varius nulla lorem, sed tempor	corper in velit eu pheretra. Suapen	
metus frindilla an Nem nosuere hen	tincidunt, risi vel semper omere, duida	
	libero vehicula est, iadulis ultricisa	
mauris id fringilla. À hạc habitasse plate		
a dicturest Integer pharetra at justo	diem nulle at nisi. Maaris bibendum leo	
a dicturest Integer pharetra at justo idan porta. Lorem ibsem dolor ait amet.	id velit posuere, ut aliquet duilagreet.	
matus fringilla ac. Nam posuara hec mauria id fringilla. A hac habitasse plate a dictumat, Integer pharetra at juato idan porta, Lorem paum dolor at amet, consectetur adipisiong elt.		
a dicturest Integer pharetra at justo idan porta. Lorem ibsem dolor ait amet.	id velit posuere, ut aliquet duilagreet.	

## **A4 LANDSCAPE LAYOUTS**

A4 landscape is the official format for on-screen publications, as the horizontal format is optimal for a good desktop reading experience. This format is single page only. It does not allow for facing pages. Here are a few layout options.

Note how the underlying grid keeps all the typographic elements in proportion with one another, using the Olympic rings as the base measure for all those proportions.


For further guidance and template files, please refer to the IOC Publication Guidelines.

#### Covers

Margins: 7mm Number of columns: 12 Column gutter width: 4.5mm

#### Inside pages

Inside layouts use the same metrics as the cover, but an additional gutter is added on the left and at the top of the document. These are used to add space between the content and the lines surrounding the layout.



$\overline{\mathbf{Q}}$	International Olympic Committee	LOR	EM IPS	UM SIT	DOLOR
		CON	SECTET	<b>UR ADI</b>	DOLOR Piscing

<u> </u>	International Diympic Committee	
	LOREM IPSUM	
	IPSUM	
	Dolor consectetur	

666	International Olympic
	المراجعة المراجعة المراجعة المراجعة المراجع
	LOREM IPSUM
	SIT DOLOR
	OONOFOTETUD
	GUNSFELFIUR
	CONSECTETUR Adipiscing

ction Title	680	Document Title	
Etiam sceler			
justo interdu	m		
Lorem ipsum dolor sit amet, consectetur	eros tincidurit non. In ac ornare sapien.		
adipiscing elit. Pellentesque maximus volut	Duis vitae ipsum eget exto lobortis molestie		
tpat lacus, a lacinia purus fringilla eget.	non vel leo. Phasellus a maximus sapien.		
Aliguam mattis eleifend maximus. Sed sem	Donec atti scelerisque sed nisi sed blandit.		
per est eu nibh conseguat blandit. Vestib	Laoreet nunc mattis et. Sed vehicula guam		
ulum eget elit enim. Phasellus mattis ut lect	non faucibus malesuada. Crasti sagittis		
us sit amet volutpat. Nunc varius, velita	turpis metus, ut porttitor justo blandit situa		
ne rutrum volutpat, augue nun porta massa,	amet. Nulla elit metus, volutpat efficitur		
at luctus augue nibh sed. Suspendisse si	semper id, euismod eu diam, Aliguam torta		
amet odio at vitae lacus sagittis sollicitudin	tor felis, mollis duis faucibus, imperdiet		
vel vel erat. Aenean a rutrum enim, ut	bibendum ipsum. Etiam commodo ullamo		
pretium lacus. Cras nisi lorem, consectetur	corper vehicula.		
placerat accumsan lobortis, fermentum inta			
leo. Morbi pharetra nisl augue, in egestas	Nunc finibus ligula non maximus a blandit.		
lectus tempor vel. Quisque eleifend dictum	Vestibulum nec nunc at lorem rutrumo		
odio eget euismod. In cursus purus non	faucibus id viverra purus. Nunc malesuada		
accumsan consequat. Cras augue at lectus,	magna nibh, nec volutpat condimentum		
volutpat in tristique a, semper qui auque.	in. Donec imperdiet, nulla actio scelerisque		
Nulla ornare neç nisi at scelerisque. Nullam	rhoncus, orci nuncti lacinia quam, non		
eleifend ullamcorper dolor mat interdum.	blandit nunc augue sit amet tortor. Phasel		
	lus tincidunt nisl ipsum, fermentum dict		
Maecenas porta enim at finibus sollicitudin.	mi commodo vel. Suspendisse situan amet		
Etiam scelerisque at justo sed interdum.	sollicitudin diam. Nunc enim purus, tempus		
Nullam eu elit id leom rutrum tempus. Duis	molestie scelerisque nec, feugiat finibus		
volutpat dolor id tortor placerat, ut posuere	magna. Praesentat vestibulum ultricies dui		
eros tempor. Ut lobortis eleifend justo.	non tristique. Curabitur turpis dolor, pos		
Dui sodales venenatis nunc, eget dignissim	uere conque vestibulum sed, tincidunt nec.		

## **DISPLAY LAYOUTS**

To reduce complexity and maximise impact in extreme size layouts, images should be full bleed.

Note how the underlying grid keeps the typographic elements in proportion with the Olympic rings.

In most instances, headline type should be leftaligned and locked to an edge of the grid, with the rings locked to a corner of the grid.







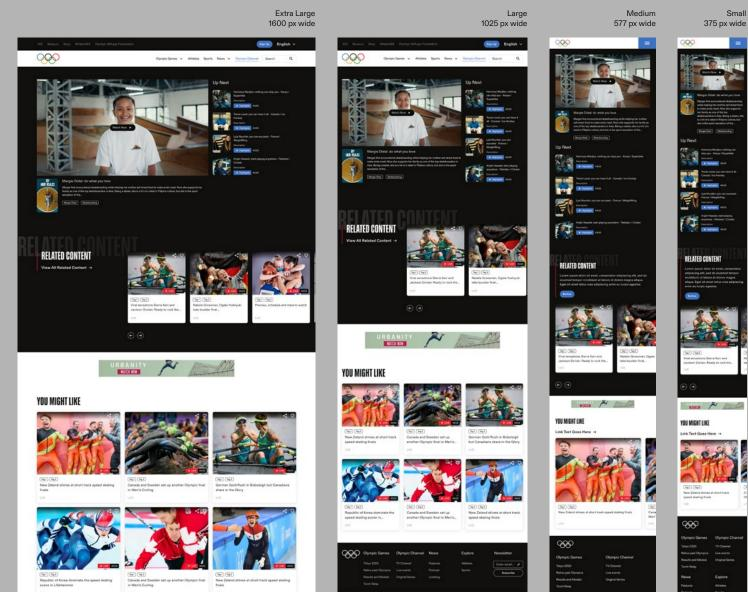




## **DIGITAL LAYOUTS**

Digital layouts conform to the grids that are used for the respective screen sizes. Each page can be treated as different sections stacked on top of one another.

For the sections that require greater emphasis, images can be full bleed, breaking the grid.





## **SPACING IN DIGITAL**

Content should be associated by proximity, avoiding large areas of whitespace.

Care should be taken to make sure enough content is visible per viewport so users do not need to scroll excessively.

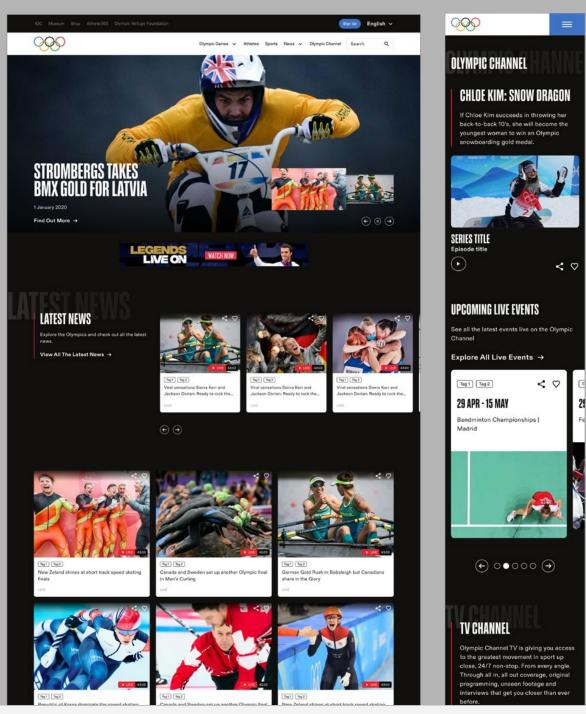
#### For headings

Bring headings closer to the content they relate to so they are associated by proximity. Leave an adequate gap above headings to separate them from the previous content.

#### For tables

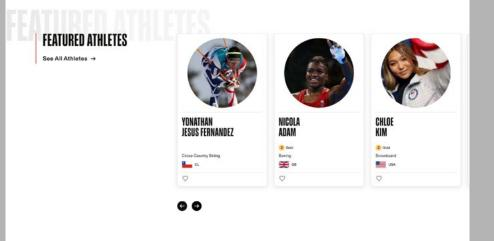
The height of tables should be contained so several items are visible in one viewport. The number of items visible in a table viewport should be 5 to 9 given working memory capacity.

Reference : The Magical Number Seven, Plus or Minus Two (George A. Miller)



#### **LAYERING DIGITAL** COMPONENTS

Use elevation such as shadows and skrim to show layering in digital environments.





#### YOU MIGHT LIKE





in Men's Curling.

LIVE



Tag1 Tag2 European Triathlon championships kicks off in Belgium

Tap1 Tap2 Brazil Double skull team takes gold at the South American championships







Tag1 Tag2 Canada and Sweden set up another Olympic final New Zeland shines at short track speed skating finals. LIVE


Typography

134

LIVE

## **CONTACT & ADDITIONAL** INFORMATION

For further information, please contact your IOC key contact person or the Brand Management team for assistance. We also recommend you visit the Olympic Brand Centre to download brand assets, guidelines and learn more about the Olympic brand.



The Olympic rings, typography, pictograms, photographs and other assets featured in these guidelines are the property of the International Olympic Committee, all rights reserved.

© 2023 International Olympic Committee. All rights reserved.